Collider Accelerator Physics

Dr. Stewart T. Boogert

Accelerator Physicist at the John Adams Institute at Royal Holloway, University of London

14 January 2014
University of London Post-Graduate Lecture


My Research


- Projects: CLIC and ILC
- Diagnostics
 - How to measure electron beams
- Laserwire
 - Collide I μm high power laser (I GW) with I μm electron beam
- Beam Position Monitors
 - Measure beam position to 10s of nanometers
- EM radiation for charged particles beams

Former life: HERA, QCD, top quark, energy spectrometery

aserwire at ATF 2

BPM at ATF 2





Outline

- Historical overview
- Just enough accelerator physics, scaling and UG physics to understand the problems
 - Acceleration
 - Luminosity production
- Machines to address these problems
 - International Linear Collider (ILC)
 - Compact Linear Collider (CLIC)
 - Muon Collider
 - Large Hadron Collider (LHC) and its upgrade (High Energy; HE & High Luminosity; HL)
- Exotic acceleration

Recent History

- Tevatron shut down
- LHC moving into large scale data collection with higher energy and luminosity
- International efforts towards:
 - High energy or high luminosity LHC
 - ILC, CLIC, Muon Collider
 - Beam and laser driven plasmas
 - Exotics! Dielectric wakefield, meta-materials

Particle Physics

- Need events to perform analysis on
 - Stays remarkably constant
- Not the entire picture as we need to think about:
 - Beam energy
 - Polarisation
- Composite nature of colliding beams (e.g., protons)
 - Of course complications PDFs etc

Number of events Instantaneous luminosity $N = \sigma L = \sigma \int \mathcal{L} \, dt$

Cross section Integrated luminosity

Beam energies Beam polarisation
$$N = \int \sigma(E_1, E_2, s_1, s_2, ...) \cdot \mathcal{L}(E_1, E_2, s_1, s_2, ...) \ dt$$

Cross Sections

- Probe beam wavelength scales as inverse of energy
- Cross section like inverse of energy squared
- Desire to reach high energies based on
 - High mass states, SUSY
 - Decreasing probe wavelength

Cross-section [m²] Matter wavelength [m]

$$\sigma = \lambda^2$$

De Broigle wavelength Ultra-relativistic

$$\lambda = \frac{h}{p} \sim \frac{h}{E}$$
 Beam momentum Beam energy

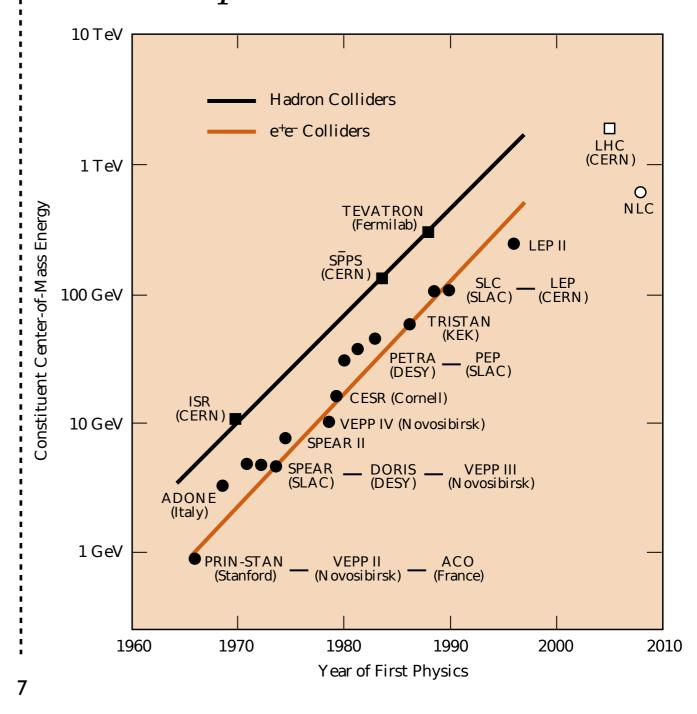
Point-like cross section scales as:

$$\sigma \sim \frac{1}{E^2}$$

Energy Frontier

- Historical progress has been power law like for most of the last 70 years
 - Vast majority of recent machines were synchrotrons
 - Notable exceptions
 - SLC
 - NLC/ILC
- LHC

$$\lambda = \frac{h}{p} \sim \frac{h}{E} \quad \sqrt{s} > 2M_X$$

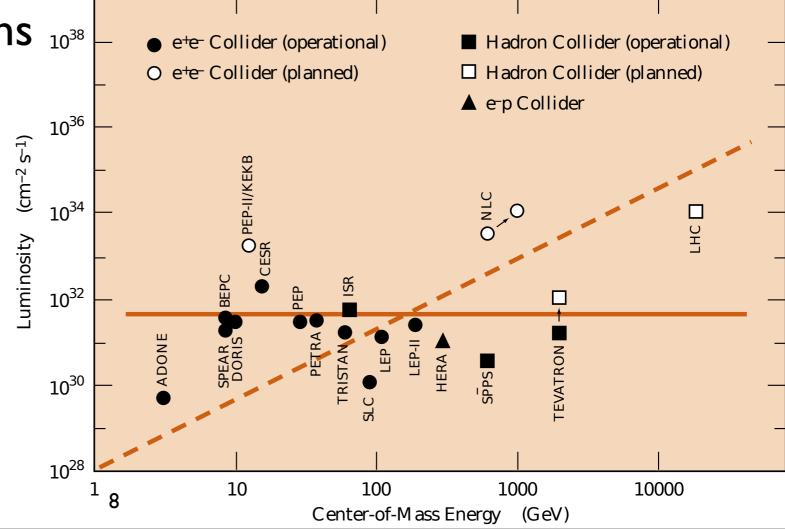


Luminosity Frontier

- Need corresponding rise in luminosity
 - Higher luminosity brings all the challenges for detectors
 - High event rates
 - Pile up

Beam-beam interactions 10³⁸

Beamstrahlung



Designing a Machine

- Particle species
 - Electrons/positrons
 - Protons/anti-protons
 - Muons/anti-muons
- Beam energy
- Spin
- Luminosity

- How do you produce antiparticles?
- Once produced how you does one keep them? (muon collider)
- Once collided what is done with the spent beams?
- Accelerator and detector protection

Accelerator Much More Than Just...

- Particle production
- Damping, cooling, or preparation
- Injection and extraction
- Acceleration
- Collimation (betatron, energy, etc.)
- Diagnostics and controls
- Machine (and detector) protection
- Beam delivery and luminosity production
- Technology spin off
 - Lowe energy machines, medical applications, applied physics, materials, blah, blah

Acceleration

Lorentz force law

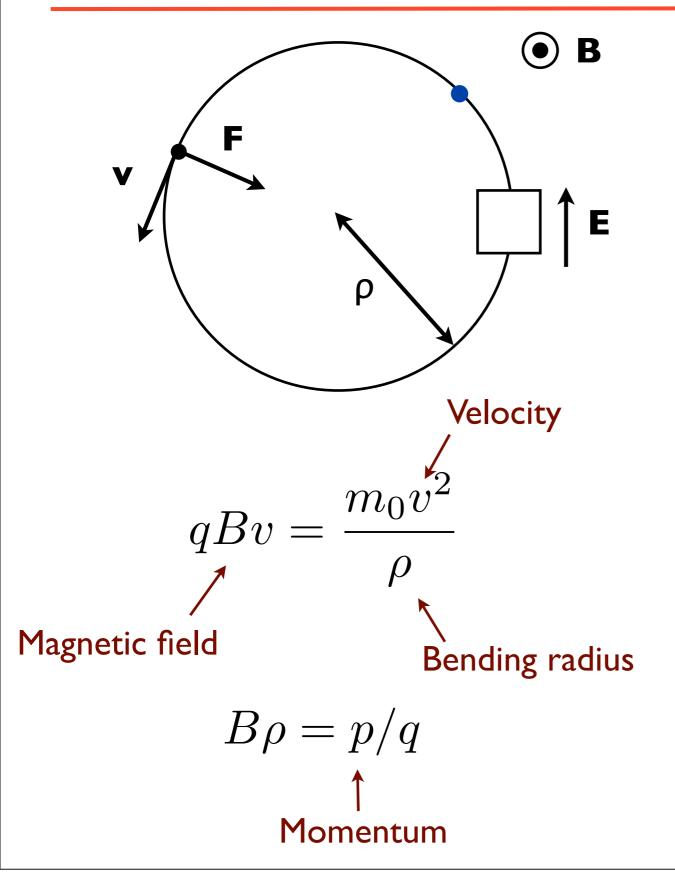
$$\mathbf{F} = q \left(\mathbf{E} + \mathbf{v} \times \mathbf{B} \right)$$

Electric field Velocity Magnetic field

Energy change $\Delta E = \int^{\mathbf{r}_2} \mathbf{F} \cdot d\mathbf{r}$

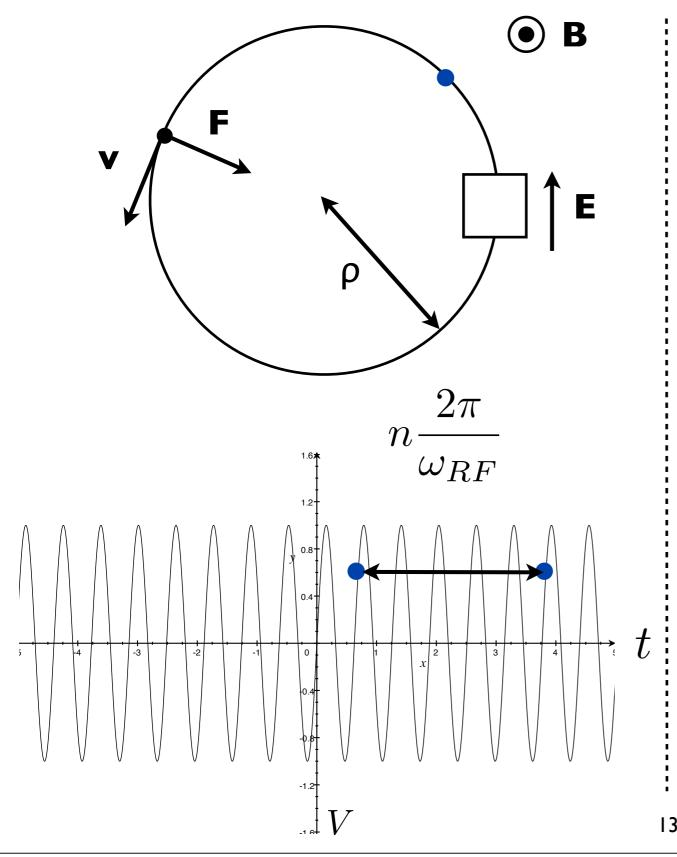
- 2nd year electromagnetism
 - Electric field (either static, or more commonly, time varying) to accelerate, or more appropriately, increase energy of beam
 - Magnetic part of Lorentz force used to guide and focus
 - Dipole magnets: to bend
 - Quadrupole: to focus or defocus

Synchrotron



- Work horse of modern particle physics
 - Huge legacy of discovery
 - W/Z, Gluon, Higgs, SUSY?
 - Increase energy whilst synchronously increasing bending magnet strength
 - Stable storage of high beam current/power
- Magnetic field proportional to momentum

Synchrotron



Time varying electric field:

$$V(t) = V_0 \sin(\omega_{RF} t + \phi)$$

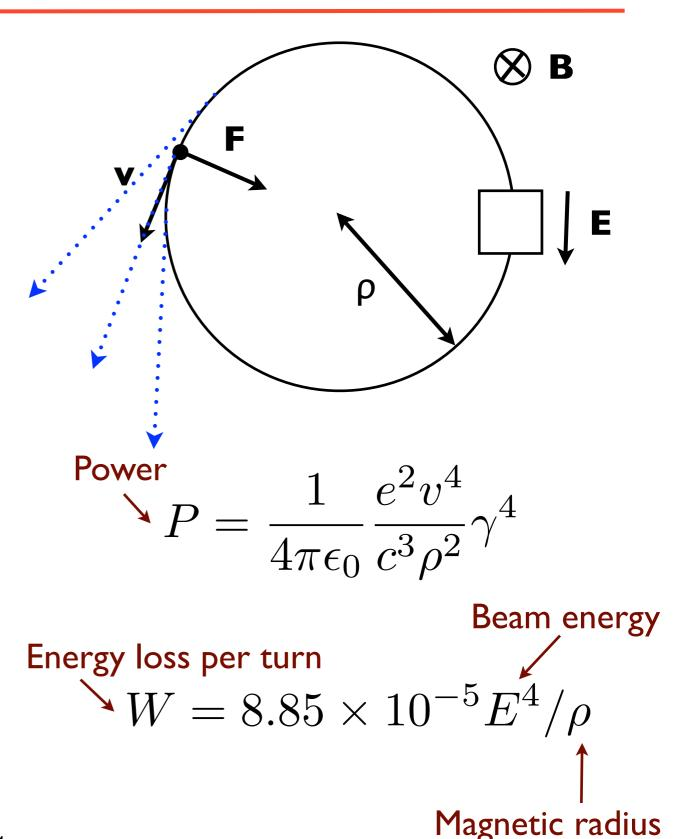
$$\uparrow$$
 Angular frequency of accelerating field

 Particle gets a kick every revolution

$$\frac{1}{f_{\rm ref}} = n \frac{2\pi}{\omega_{\rm RF}}$$
 Revolution frequency Integer

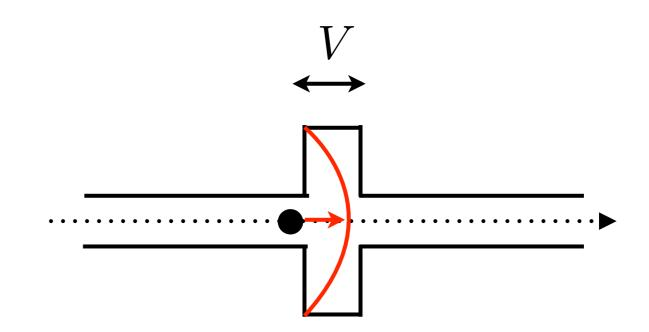
Synchrotron Radiation Limits

- Why not just build bigger LEP?
 - Reuse accelerating section every revolution of particle bunch
 - Power loss due to synchrotron radiation
 - LEP2 was practical limit for electron-positron synchrotron



Absolute Limits on Acceleration

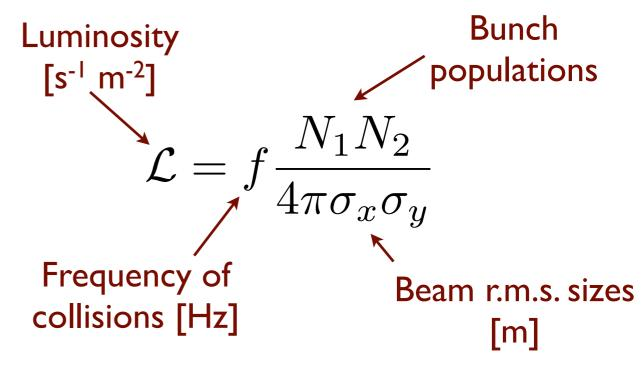
- Need to create large on axis electric fields
 - Accelerating structures:
 - Superconducting (~35 MV/m)
 - Normal conducting (~100 MV/m)
- Beyond these values there is high voltage breakdown



Machine length [m] Beam energy [MeV]
$$S = \frac{E}{q \, dV/ds}$$
 Accelerating gradient [MV/m]

Luminosity

- What luminosity is required for measurement?
 - Need some knowledge of x-section
- Simple relationship between number of particles, frequency of collision and beam sizes



$$\sigma = \sqrt{\epsilon\beta}$$

$$\text{Emittance [m]} \quad \text{Beta function [m]}$$

$$\mathcal{L} = f \frac{N_1 N_2}{4\pi \sqrt{\epsilon_x \beta_x^* \epsilon_y \beta_y^*}}$$

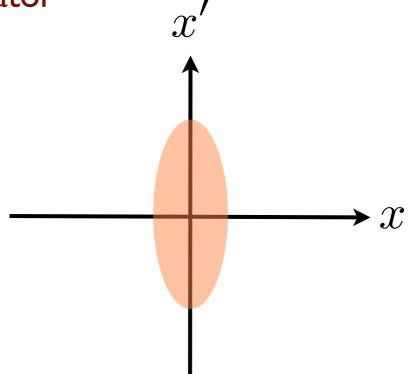
Emittance

- Emittance is a invariant measure of phase space (spatial) occupied by charged particle beam
 - Product of spatial width and angular width
 - Normalised emittance invariant under forces due to Lorentz

particle position particle angle $\epsilon^2 = \left\langle x^2 \right\rangle \left\langle x'^2 \right\rangle - \left\langle xx' \right\rangle^2$

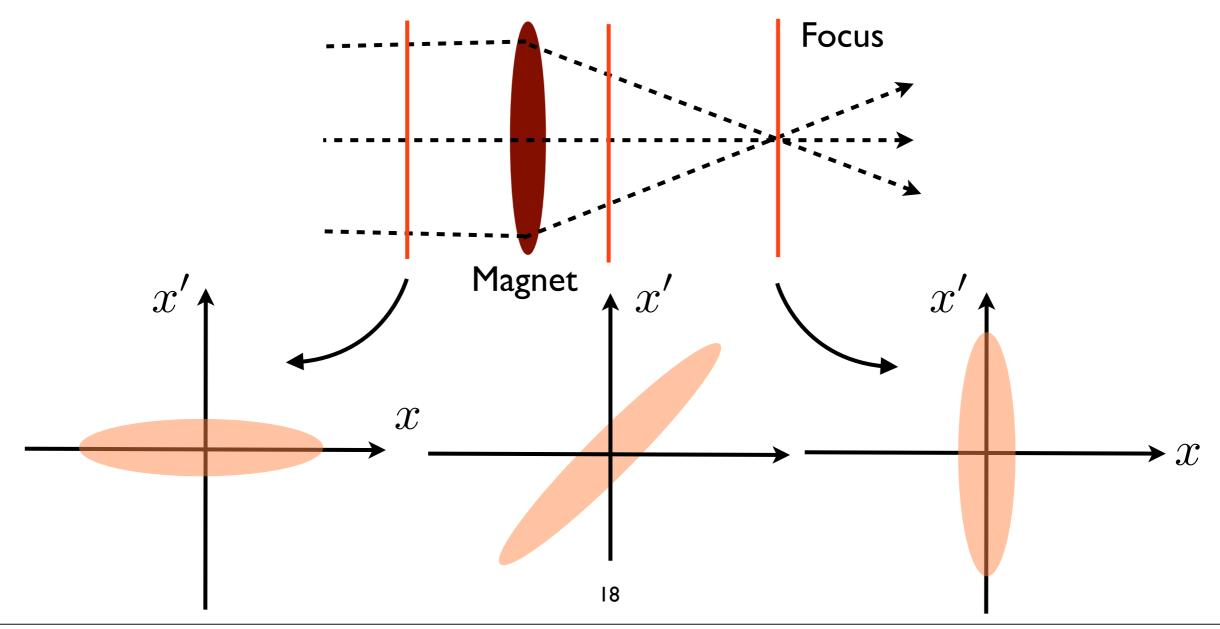
$$x' = \frac{\partial x}{\partial s} = \frac{p_x}{p_s} - \underbrace{\text{Momentum}}_{\text{components}}$$

Distance along accelerator



Magnets

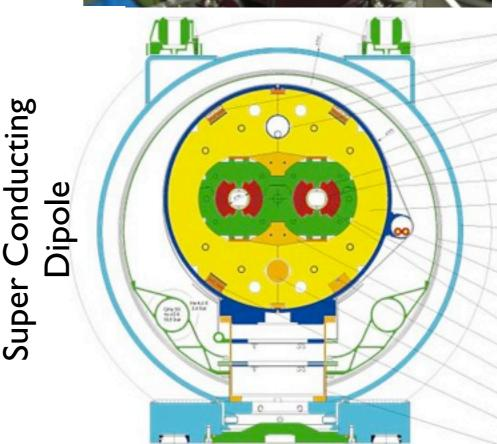
- Quadrupole magnets effectively act as lenses
 - Focusing in one plane and defocusing in the other plane



Accelerator Magnets

- Normal and superconducting
 - Dipoles and quadrupoles
- Beam losses effect super conductors
 - Can cause quench (i.e., superconductor becoming normal)
- High energy large momentum, so big magnets, high currents large resistive losses

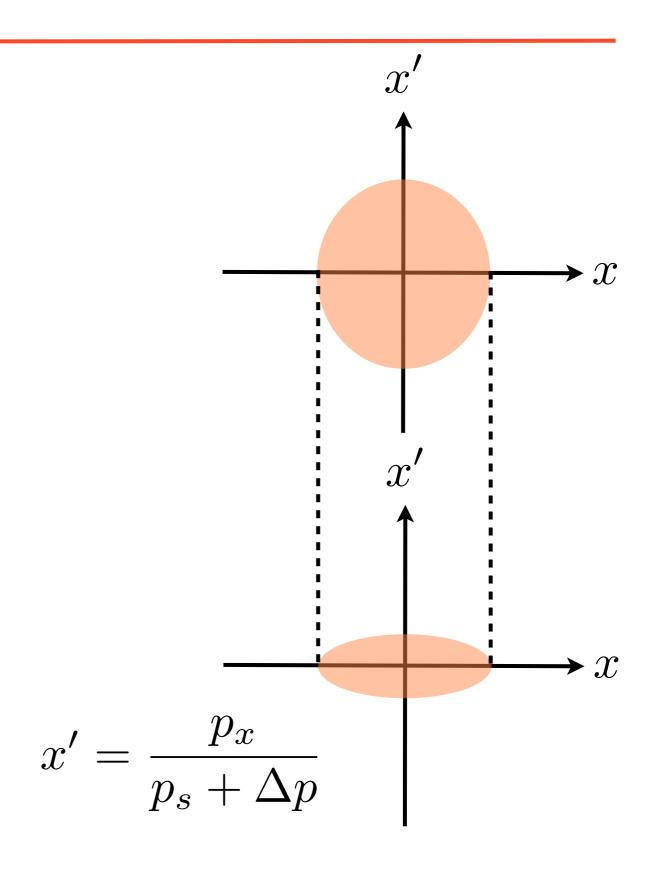
Normal Conducting
Quadrupole



Acceleration

- Acceleration only in direction of motion
 - Increase longitudinal component of momentum
 - Position is untouched
 - Overall the emittance is reduced
- Normalised emittance:


$$\begin{array}{c} \epsilon_n = \beta \gamma \epsilon \\ \text{Normalised} \\ \text{emittance} \end{array}$$



Accelerating Cavities

- Need to create high electric fields
 - LHC has 8 cavities per beam
 - 2 MV, so 16 MeV per turn
 - I1245 turns/s
 - 0.18 TeV/s
 - Ramp time?





ATF Cavity

Optical Functions

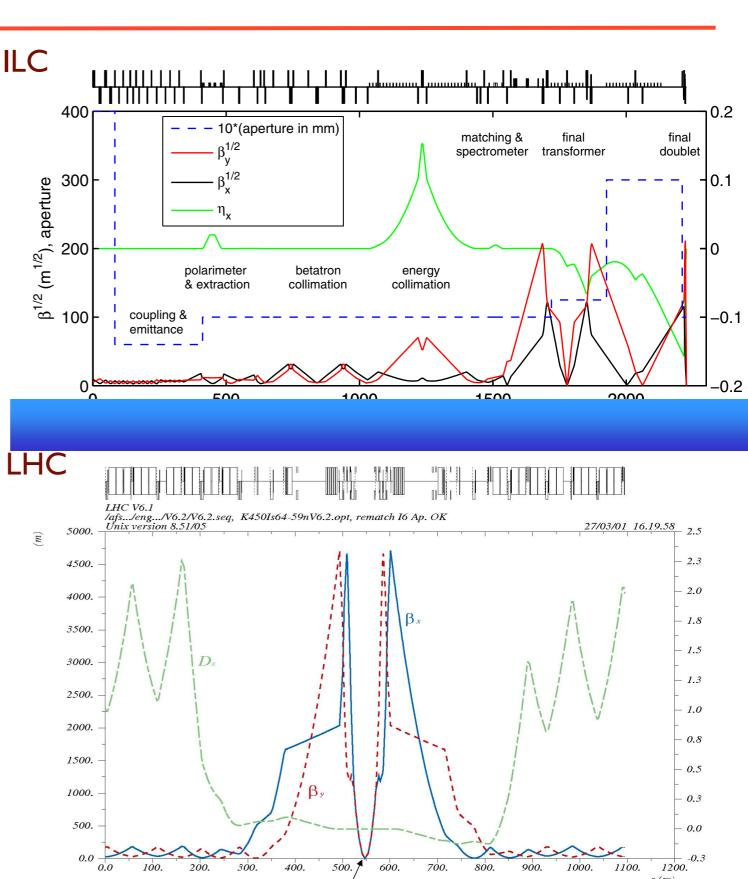
 Beam phase space described in 6 dimensions

$$\mathbf{v} = (x, x', y, y', E, t)$$

 Transformation of vector through magnetic elements

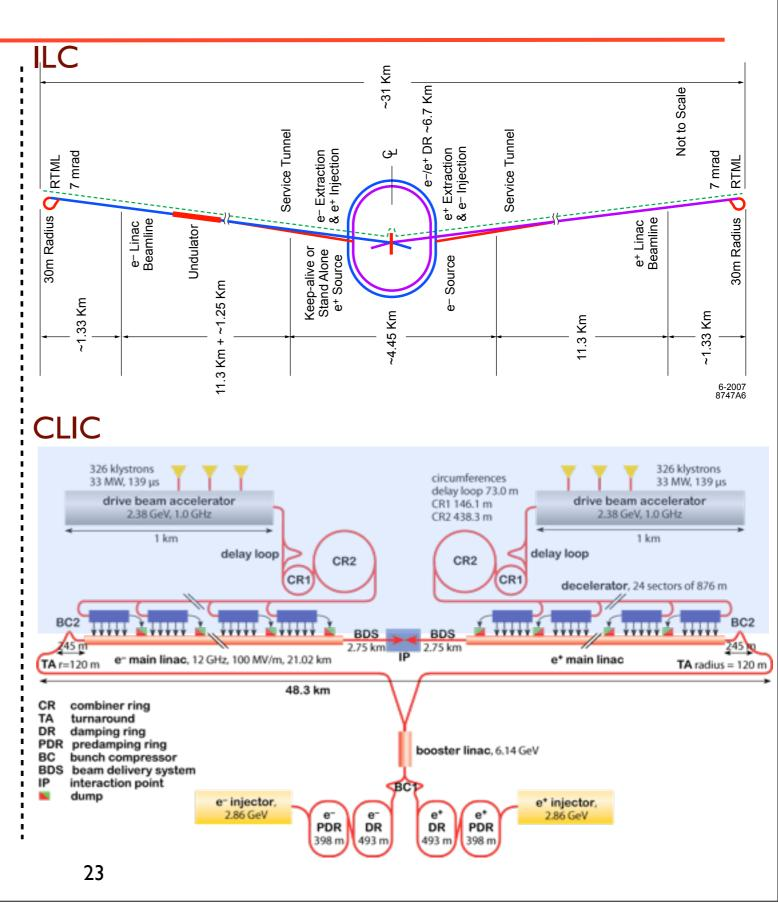
$$\mathbf{v}' = \mathbf{M}\mathbf{v}$$

- Beta functions tell us about relationship between position and angle
- Dispersion between energy and time etc etc



Linear Colliders

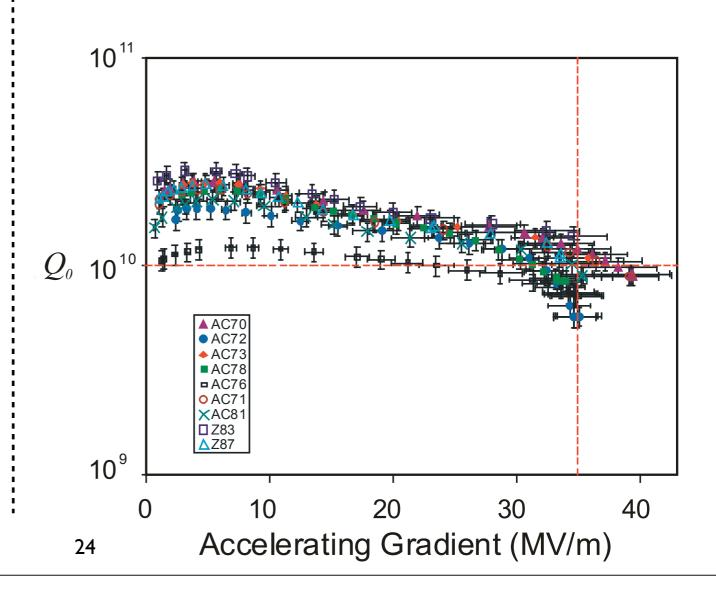
- Two different options available
 - International Linear Collider (ILC)
 - I TeV : Super conducting
 - Compact Linear Collider (CLIC)
 - 3 TeV : Normal
- Avoid the problem of SR losses
 - ILC problem : No SUSY < 500 GeV
 - CLIC problem : Boundary of technological limits



Linear Colli

- Gradients of 35 MV/ m required
- ILC uses
 - Niobium cavities
 - I.2 GHz RF
- Above this the super conductor quenches
 - Type II SC, largest magnetic penetration of any element
 - Remember Maxwell's equations



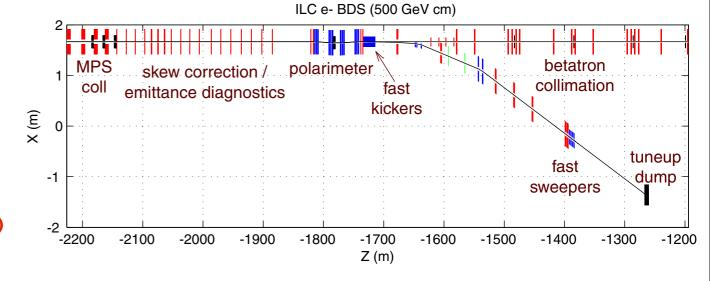


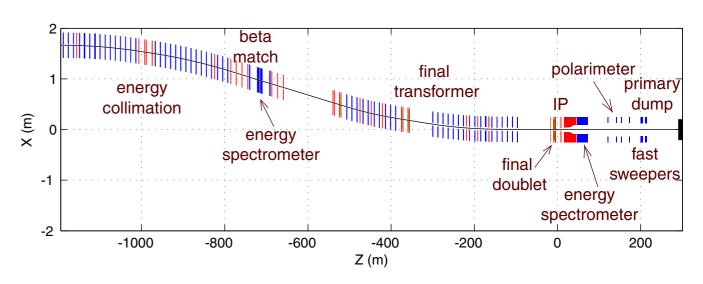
Beam Delivery System

Major challenge for lepton colliders is the luminosity

$$\mathcal{L} = f \frac{N_1 N_2}{4\pi \sigma_x \sigma_y}$$

Parameter	Units	Value	
Length (linac exit to IP distance)/side	m	2226	
Length of main (tune-up) extraction line	m	300 (467)	
Max Energy/beam (with more magnets)	GeV	250 (500)	
Distance from IP to first quad, L*	m	3.5-(4.5)	
Crossing angle at the IP	mrad	14	
Nominal beam size at IP, σ^* , x/y	nm (639/5.7	
Nominal beam divergence at IP, θ^* , x/y	μ rad	32/14	
Nominal beta-function at IP, β^* , x/y	mm	20/0.4	
Nominal bunch length, σ_z	$\mu\mathrm{m}$	300	
Nominal disruption parameters, x/y		0.17/19.4	
Nominal bunch population, N		2×10^{10}	
Beam power in each beam	MW	10.8	
Preferred entrance train to train jitter	σ_y	< 0.5	
Preferred entrance bunch to bunch jitter	σ_y	< 0.1	
Typical nominal collimation aperture, x/y		8-10/60	
Vacuum pressure level, near/far from IP	nTorr	1/50	





Interaction Point Focusing

- We need strong foci
 - Strong magnets (lenses)
 - Short focal length
 - Large beam size on input

Generally need large demagnification 300 ILC

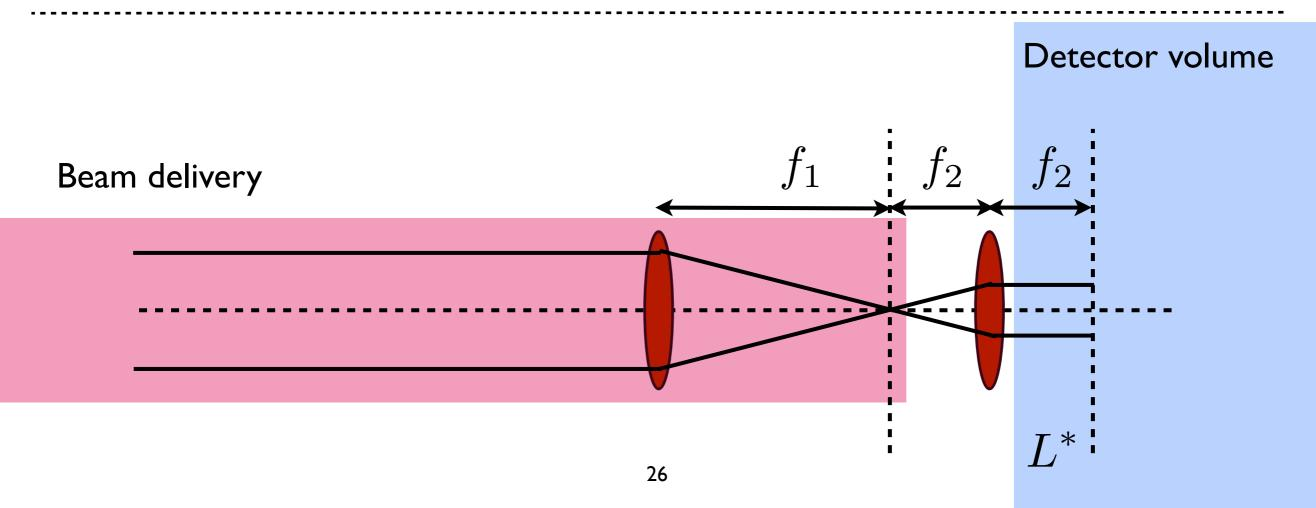
$$M = \frac{f_1}{f_2}$$

Need small size, set

$$L^* = 2 \text{ m}$$

Sets optical system length

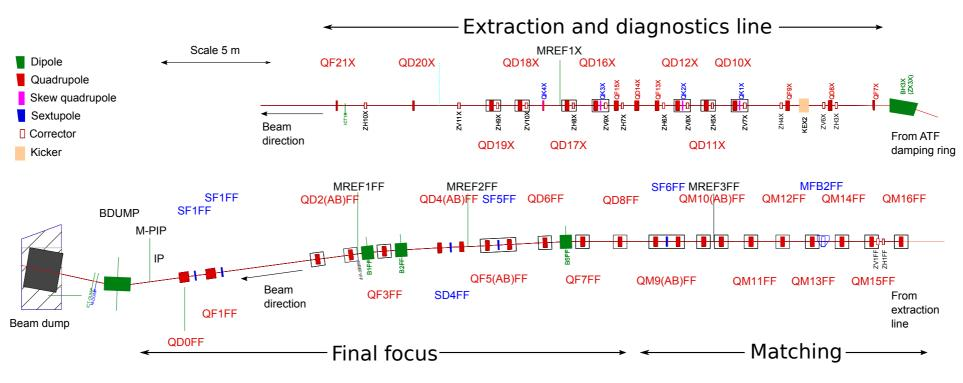
$$f_2 = 600 \text{ m}$$



Accelerator Test Facility (ATF) 2

- Facility to test ideas of beam focusing
 - Aim to achieve 35 nm vertical beam size
 - Using I.3 GeV electron beam

ATF 2



Beam Power

- Another way to look at luminosity
 - Look at it in terms of beam power and efficiency
 - How do we pay for luminosity?
- Luminosity directly proportional to input power and efficiency
 - £££ or \$\$\$ or €€€ or CHF or JPY

$$\mathcal{L} = N_b f \frac{N_1 N_2}{4\pi \sigma_x \sigma_y} H_D$$

$$P_{beam} = fEN_bN_1 = \eta P_{grid}$$

$$\uparrow$$
 Efficiency

$$\mathcal{L} = \frac{N}{4\pi\sigma_x\sigma_y} H_D \frac{\eta P_{grid}}{E}$$

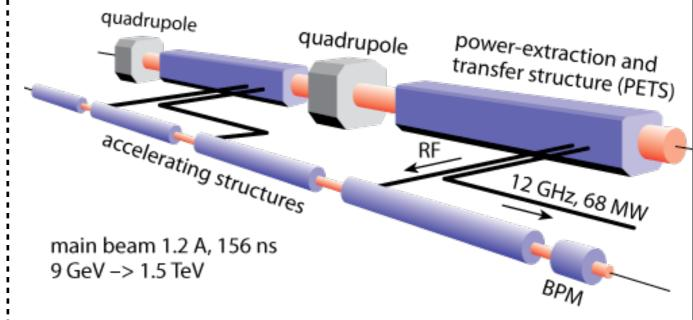
$$\mathcal{L} \sim \frac{P_{beam}}{E_{CM}} = \frac{\eta P_{grid}}{E_{CM}}$$

Compact Linear Collider

- Getting to TeV
 - Super conducting acceleration even with 50 MeV/m
 - 60 km in length!
 - Cryogenic power, RF power
 - Need more efficient method of making beam power
- Novel power transformation systems

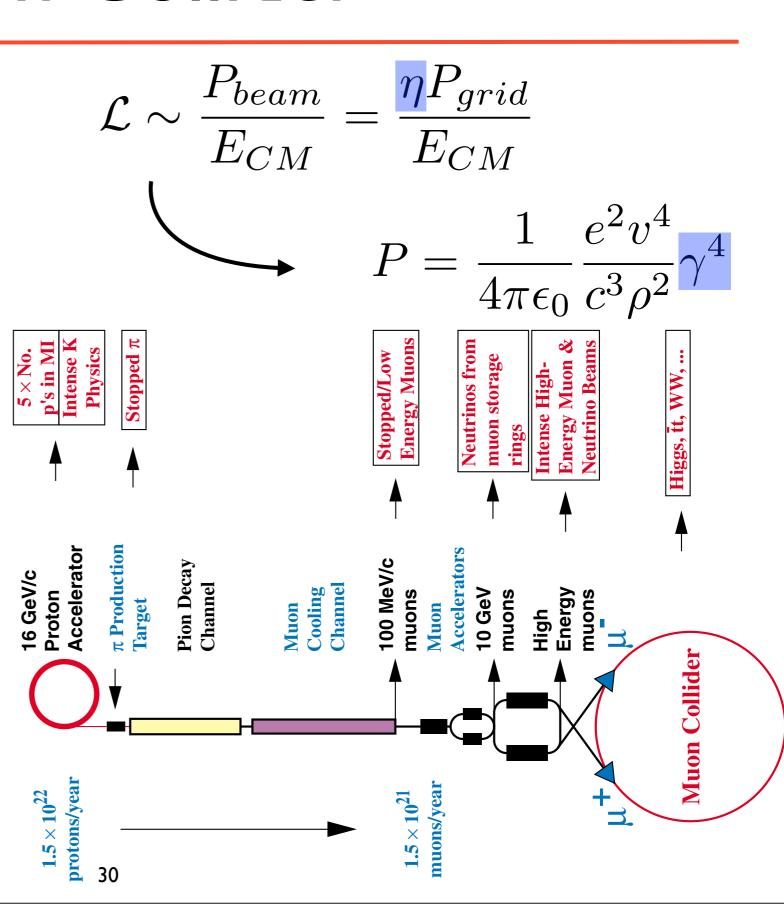
$$\mathcal{L} \sim \frac{P_{beam}}{E_{CM}} = \frac{\eta P_{grid}}{E_{CM}}$$

drive beam 100 A, 239 ns 2.38 GeV -> 240 MeV



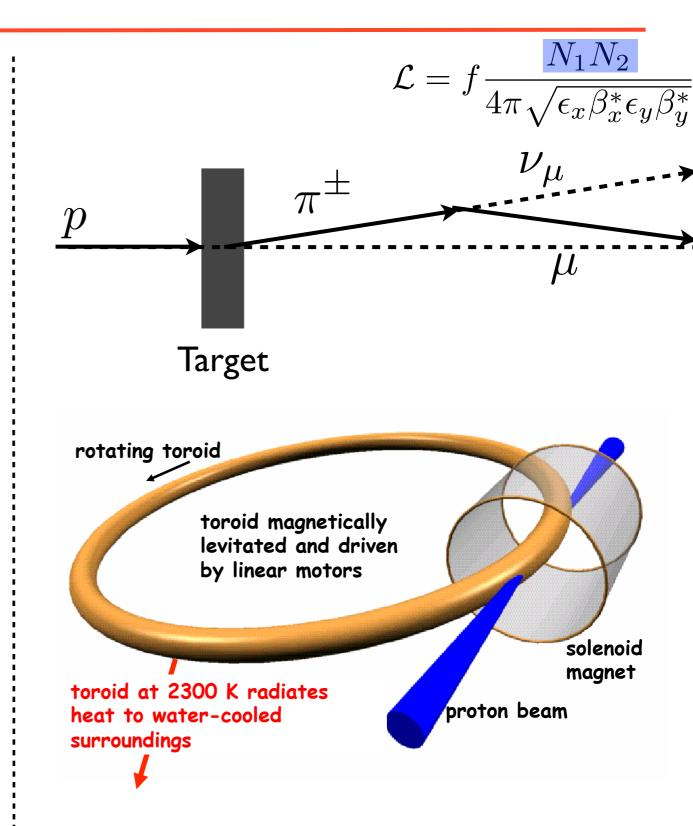
Muon Collider

- Muons are difficult to:
 - Make enough of them
 - Accelerate quickly
- 200 times more massive than electron
 - No SR losses



Muon Production

- High power/current proton driver
- Target must take ~4 MW of power
 - Mercury jet
 - Solid tungsten
 - Small tungsten spheres, with cooling
 - Powder jet of tungsten??
- Magnetically levitated rotation toroid????
- Transverse momentum of muons?



ISIS at RAL

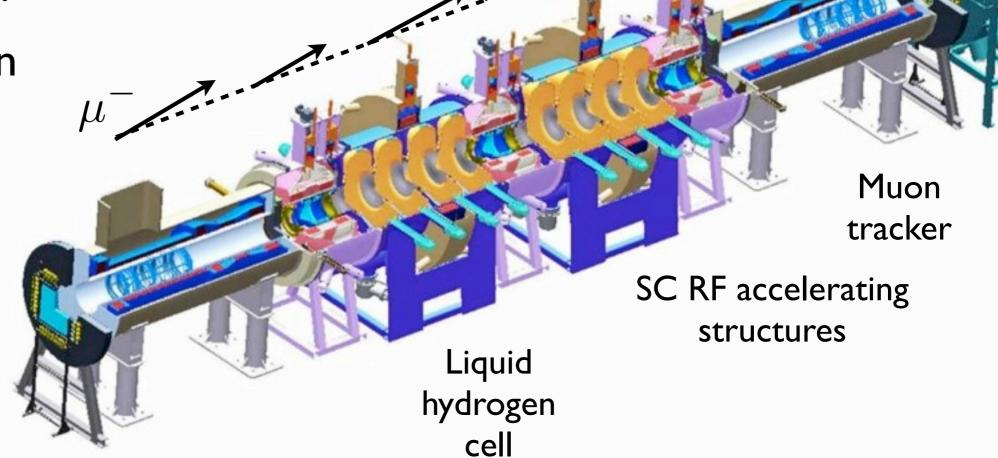
Muon Emittance and Cooling

 Cooling needed for most facilities ILC, CLIC, LHC, Muon

$$\mathcal{L} = f \frac{N_1 N_2}{4\pi \sqrt{\epsilon_x \beta_x^* \epsilon_y \beta_y^*}}$$

 Methods differ, radiation damping, stochastic cooling....

Ionisation



dE

dx

MICE experiment at RAL

Fast Acceleration of Muons

- Synchrotron does not work for Muon acceleration
- Need to accelerate quickly

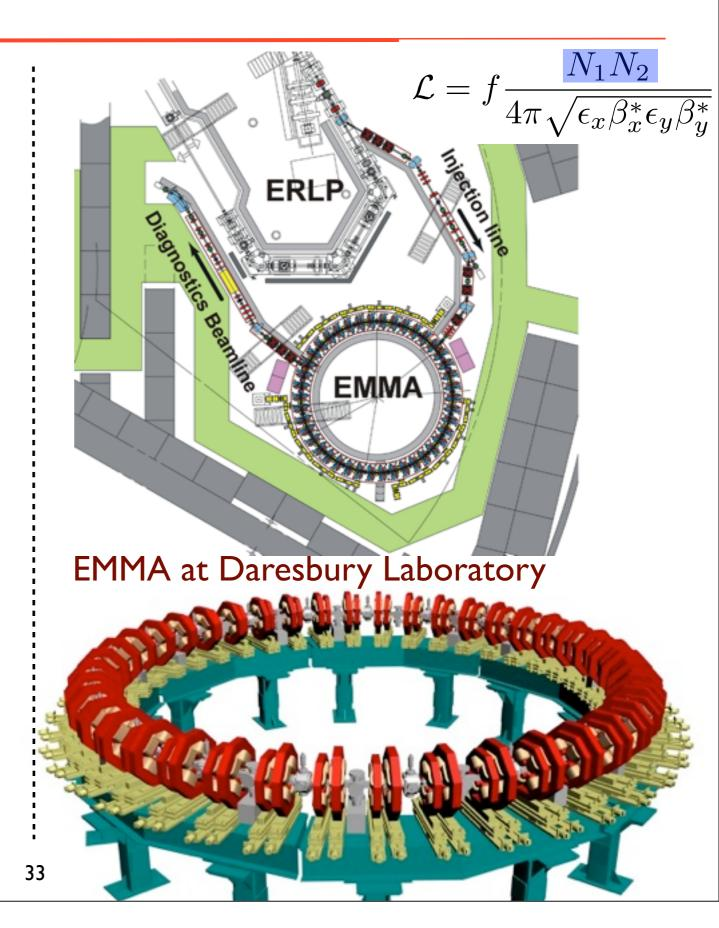
$$\tau = \gamma \tau_0$$

Can't because

$$B\rho = p/q$$

Typically

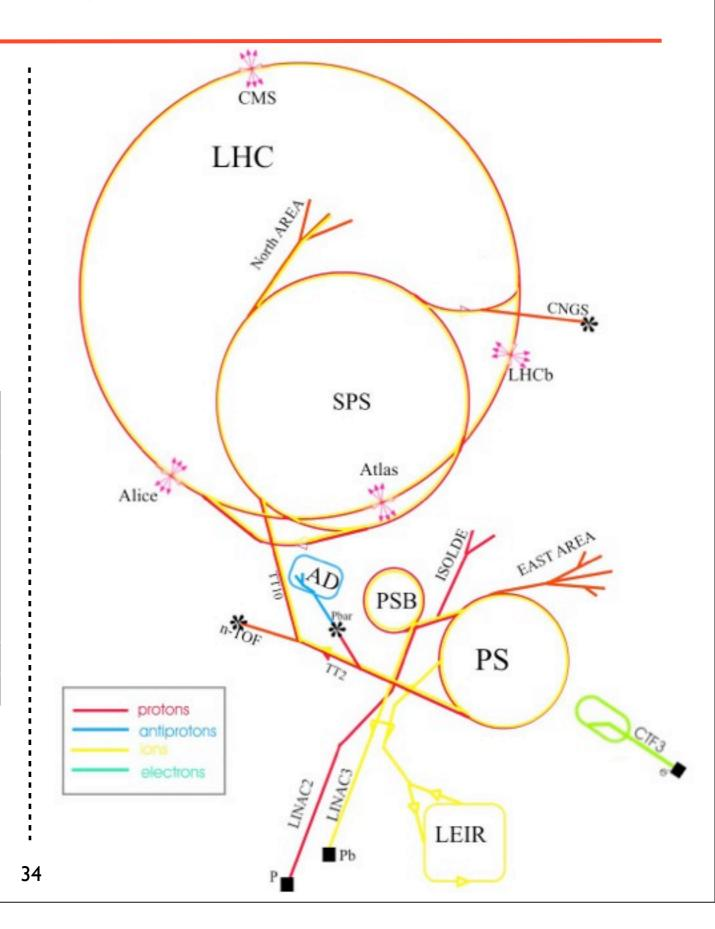
$$B \propto I$$



LHC

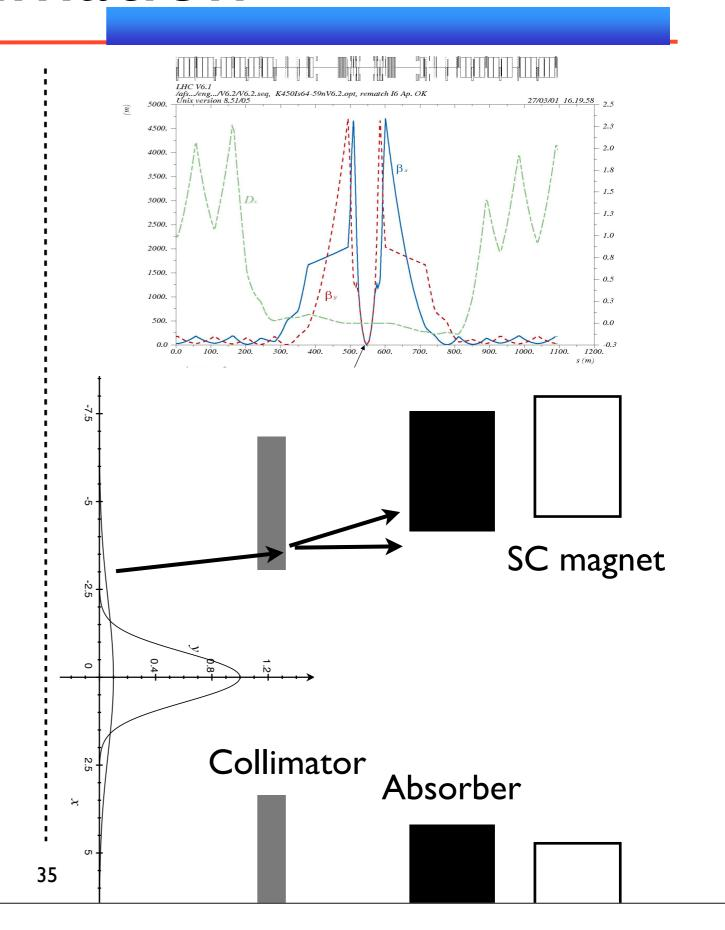
- Options for LHC upgrade
 - High luminosity
 - High energy

Parameters	'white book'	nominal	ultimate
# bunches	3564	2808	2808
ppb	$0.34 \ 10^{11}$	1.15 10 ¹¹	1.7 10 ¹¹
β*	1 m	0.55 m	0.5 m
ε/γ	1.07 μm	3.75 μm	3.75µm
full crossing angle	100 μrad	285µrad	315µrad
events / crossing	1 <-> 4	19.2	44.2
L [cm ⁻² sec ⁻¹]	$0.1 10^{34}$	1 10 ³⁴	$2.4 \cdot 10^{34}$
luminosity lifetime*	56 h	15 h	10 h
stored beam energy	121 MJ	366 MJ	541 MJ



Collimation

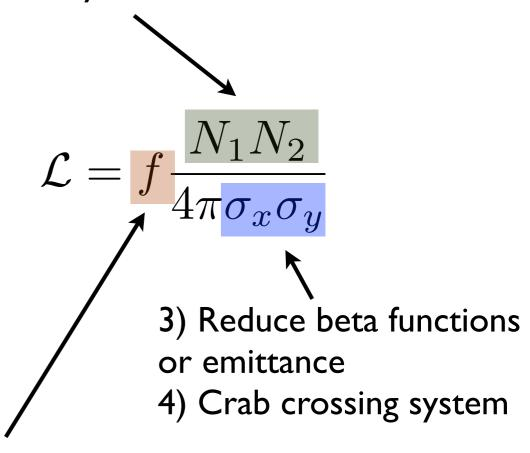
- Collimation is to remove unwanted particles
 - Off position-angle
 - Off energy
- Smallest beta functions, beam size at IR regions
 - Loose particles into detector
 - Worse damage accelerator



LHC Upgrades

- What would you do with the LHC?
 - Need to start thinking now
 - High energy
 - Access to heavier states
 - Higher luminosity
 - More precise measurements
 - Need more particles, smaller beam size and higher frequency collisions

- I) Upgrade pre-accelerators
- 2) Injection system



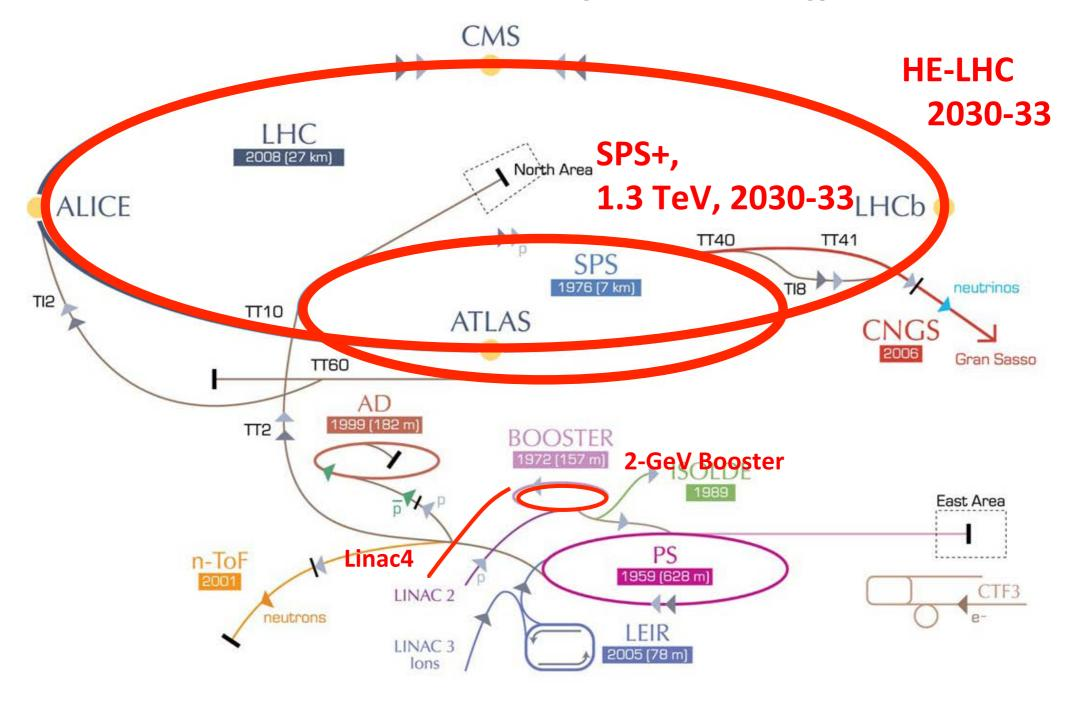
5) Change RF and timing systems... experimental triggers?

High Energy LHC

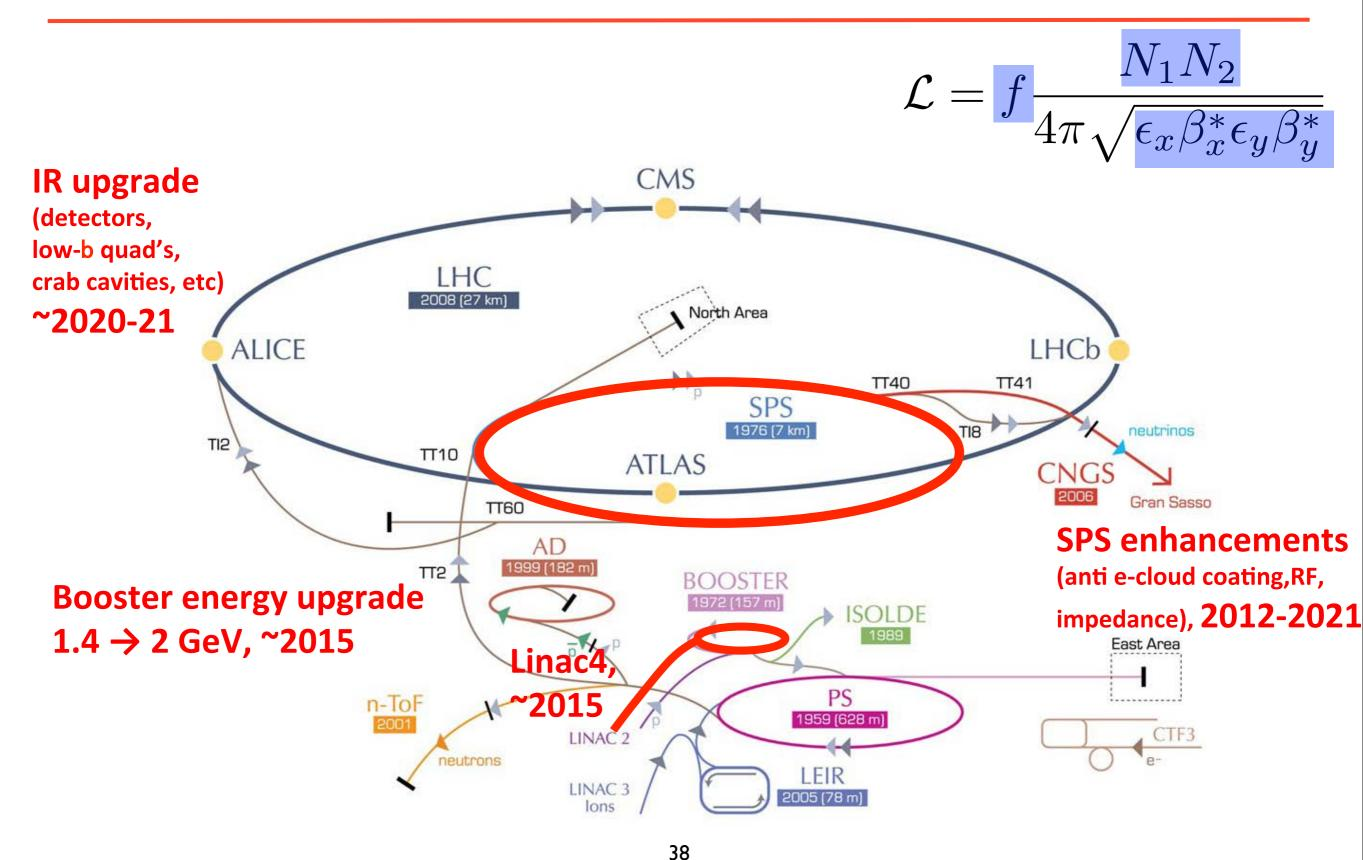
$$B\rho = p/q$$

To reach higher energies require stronger magnetic fields

• Research in new SC magnet technology

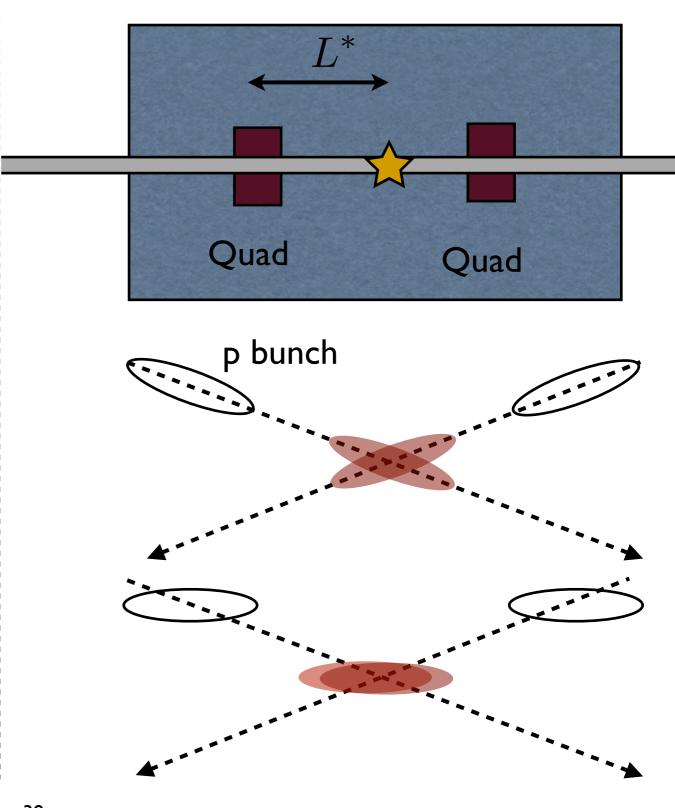


High Luminosity LHC



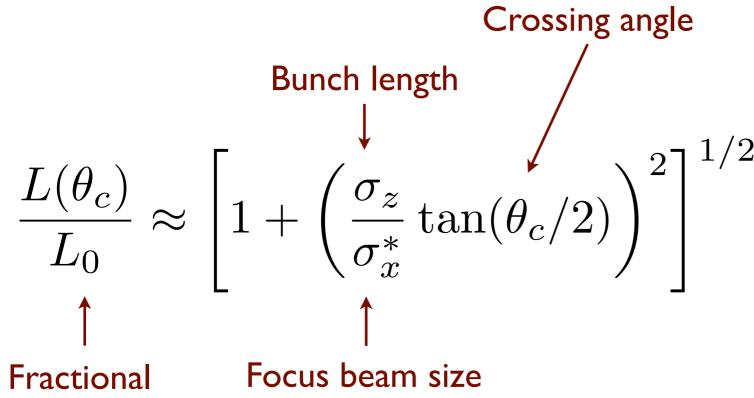
IR Upgrade (L* & Crab Crossing)

- Squeeze the beta functions at the IR point
 - Smaller beam sizes
 - Collimation will change
 - Larger beam power
 - Detector and machine protection
- Interesting point is crab crossing
 - Extra luminosity

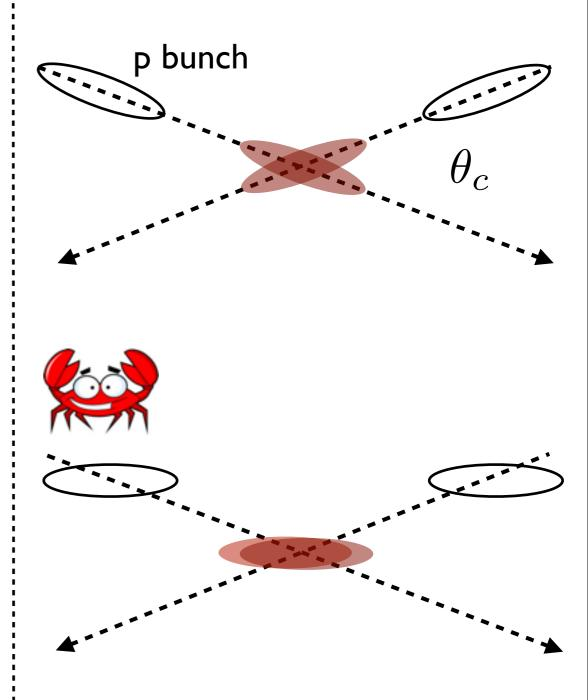


Crab Crossing Angle

 Fraction of nominal luminosity



- luminosity
 - Recover luminosity by rotating bunches
 - Much like a grab walking



Exotic Acceleration

- Compact acceleration
 - Need higher gradients
 - Plasma
 - Dielectric wakefields
 - Photonic crystals
 - Direct laser
- Principle is still power transformation need better efficiency and less break-down

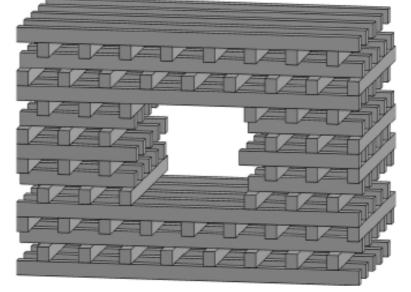
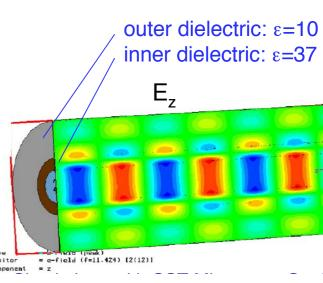
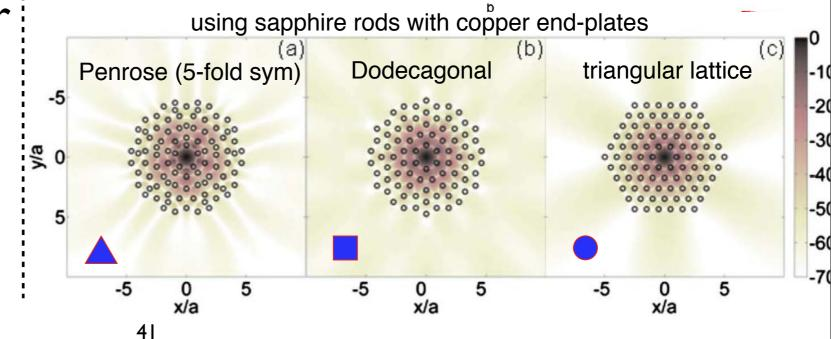


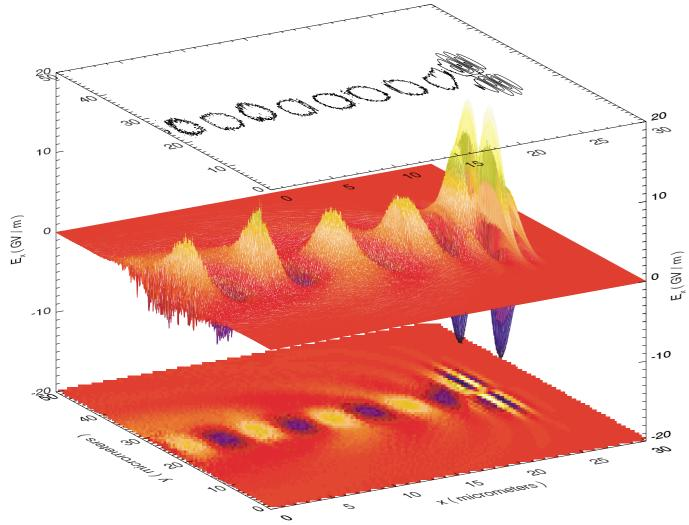
FIG. 3. A symmetric waveguide.






Plasma Wakefield Acceleration

- Break down limits electron acceleration ~few TeV
 - Higher efficiency





Experiments at the SLAC Final Focus Test Beam (FFTB) Facility demonstrated high-gradient acceleration over meter scale distances. A single bunch of 42GeV electrons produced by the 3km SLAC linac was used to both drive and sample the wakefield in an 85cm long lithium plasma of density 2.7 x 1017 e-/cm3. Particles in the front of the bunch lost energy driving the wake while particles in the back of the bunch were accelerated to over 85GeV in just 85cm. The accelerated electrons were dispersed in energy by a magnetic field in a region of air. The Cherenkov light emitted by the electrons passing through the air was imaged onto a CCD camera to record the beam spectrum.

Summary

- Many different technologies and ideas
 - Talk focused on lepton colliders
 - What about proton/ion-electron, what about high-L, low-E lepton like B-factories, g-2, etc
- Ability to decode technical issues with future colliders
 - LHC upgrades
 - Future lepton colliders (electron and muon)
- Accelerator physics here applies well
 - Machines that might be built in the next 2 decades is unclear
 - Laser or beam PWA possible, but technically difficult

Revision I

Parameter	Units	Value
Length (linac exit to IP distance)/side	m	2226
Length of main (tune-up) extraction line	m	300 (467)
50 New regneral beam (with more magnets)	GeV	250 (500)
Distance from IP to first quad, L*	m	3.5-(4.5)
Crossing angle at the IP	mrad	14
Nominal beam size at IP, σ^* , x/y	nm	639/5.7
Nominal beam divergence at IP, θ^* , x/y	μ rad	32/14
Nominal beta-function at IP, β^* , x/y	mm	20/0.4
Nominal bunch length, σ_z^+	$\mu\mathrm{m}$	300
Nominal disruption parameters, x/y		0.17/19.4
Nominal bunch population, N		2×10^{10}
Beam power in each beam	MW	10.8
Preferred entrance train to train jitter	σ_y	< 0.5
Preferred entrance bunch to bunch jitter	σ_y	< 0.1
Typical nominal collimation aperture, x/y		8-10/60
Vacuum pressure level, near/far from IP	nTorr	1/50

Parameters	'white book'	nominal	ultimate
# bunches	3564	2808	2808
ppb	$0.34 \ 10^{11}$	1.15 10 ¹¹	1.7 10 ¹¹
β^*	1 m	0.55 m	0.5 m
ε/γ	1.07 μm	3.75 μm	3.75µm
full crossing angle	100 μrad	285µrad	315µrad
events / crossing	1 <-> 4	19.2	44.2
L [cm ⁻² sec ⁻¹]	$0.1 10^{34}$	1 10 ³⁴	$2.4 \cdot 10^{34}$
luminosity lifetime*	56 h	15 h	10 h
stored beam energy	121 MJ	366 MJ	541 MJ

TABLE XIV. Baseline parameters for high- and low-energy muon colliders. Higgs/year assumes a cross section $\sigma = 5 \times 10^4$ fb; a Higgs width $\Gamma = 2.7$ MeV; 1 yr = 10^7 s.

CoM energy (TeV)	3	0.4		0.1	
p energy (GeV)	16	16		16	
p's/bunch	2.5×10^{13}	2.5×10^{13}		5×10^{13}	
Bunches/fill	4	4		2	
Repetition rate (Hz)	15	15		15	
p power (MW)	4	4		4	
μ /bunch	2×10^{12}	2×10^{12}		4×10^{12}	
μ power (MW)	28	4		1	
Wall power (MW)	204	120		81	
Collider circumference (m)	6000	1000		350	
Average bending field (T)	5.2	4.7		3	
rms $\Delta p/p\%$	0.16	0.14	0.12	0.01	0.003
6D $\epsilon_{6,N} (\pi \text{m})^3$	1.7×10^{-10}				
rms ϵ_n (π mm mrad)	50	50	85	195	290
β^* (cm)	0.3	2.6	4.1	9.4	14.1
σ_{z} (cm)	0.3	2.6	4.1	9.4	14.1
σ_r spot (μ m)	3.2	26	86	196	294
σ_{θ} IP (mrad)	1.1	1.0	2.1	2.1	2.1
Tune shift	0.044	0.044	0.051	0.022	0.015
$n_{\rm turns}$ (effective)	785	700	450	450	450
Luminosity cm ⁻² s ⁻¹	7×10^{34}	10^{33}	1.2×10^{32}	2.2×10^{31}	10^{31}
Higgs/year			1.9×10^{3}	4×10^{3}	3.9×10^{3}

Main-linac parameters		
Centre-of-mass energy	E_{CM}	3 TeV
Linac repetition rate	$f_{\rm rep}$	100 Hz
RF frequency of linac	$\omega/2\pi$	30 GHz
Acceleration field (loaded)	$G_{ m a}$	150 MV/m
Energy overhead		8%
Active length per linac	$L_{ m A}$	10.74 km
Total two-linac length	$L_{ m tot}$	27.5 km
RF power at structure input	$P_{\rm st}$	229 MW
RF pulse duration	$\Delta t_{ m p}$	102 ns
Number of drive-beams/linac	$N_{ m D}^{^1}$	22
Number of structures per linac		21 470
AC-to-RF efficiency	$\eta_{ m RF}^{ m AC}$	40.3%
RF-to-beam efficiency	$\eta_{ m b}^{ m RF}$	24.4%
AC-to-beam efficiency	η_b^{AC}	9.8%
AC power for RF production	P_{AC}	300 MW

Revision II

TABLE XIV. Baseline parameters for high- and low-energy muon colliders. Higgs/year assumes a cross section $\sigma = 5 \times 10^4$ fb; a Higgs width $\Gamma = 2.7$ MeV; 1 yr = 10^7 s.

CoM energy (TeV)	3	0.4	0.1		
p energy (GeV)	16	16	16		
p's/bunch	2.5×10^{13}	2.5×10^{13}	5×10^{13}		
Bunches/fill	4	4		2	
Repetition rate (Hz)	15	15		15	
p power (MW)	4	4		4	
μ /bunch	2×10^{12}	2×10^{12}		4×10^{12}	
μ power (MW)	28	4		1	
Wall power (MW)	204	120		81	
Collider circumference (m)	6000	1000	350		
Average bending field (T)	5.2	4.7		3	
rms $\Delta p/p\%$	0.16	0.14	0.12	0.01	0.003
6D $\epsilon_{6,N} (\pi \text{m})^3$	1.7×10^{-10}				
rms ϵ_n (π mm mrad)	50	50	85	195	290
β^* (cm)	0.3	2.6	4.1	9.4	14.1
σ_{z} (cm)	0.3	2.6	4.1	9.4	14.1
σ_r spot (μ m)	3.2	26	86	196	294
σ_{θ} IP (mrad)	1.1	1.0	2.1	2.1	2.1
Tune shift	0.044	0.044	0.051	0.022	0.015
$n_{\rm turns}$ (effective)	785	700	450	450	450
Luminosity cm ⁻² s ⁻¹	7×10^{34}	10^{33}	1.2×10^{32}	2.2×10^{31}	10^{31}
Higgs/year			1.9×10^{3}	4×10^3	3.9×10^{3}

References

- ILC
 - http://tesla.desy.de/new_pages/TDR_CD/start.html
 - http://www.linearcollider.org/about/Publications/Reference-Design-Report
- CLIC
 - http://clic-study.web.cern.ch/clic-study/
- Muon collider
 - http://mice.iit.edu/
 - http://www.fnal.gov/pub/muon_collider/resources.html
- LHC
 - Proceedings of LHC-LUMI-05
- Exotic acceleration
 - https://slacportal.slac.stanford.edu/sites/ard_public/facet/Pages/Default.aspx/
 - http://www.ireap.umd.edu/AAC2010/