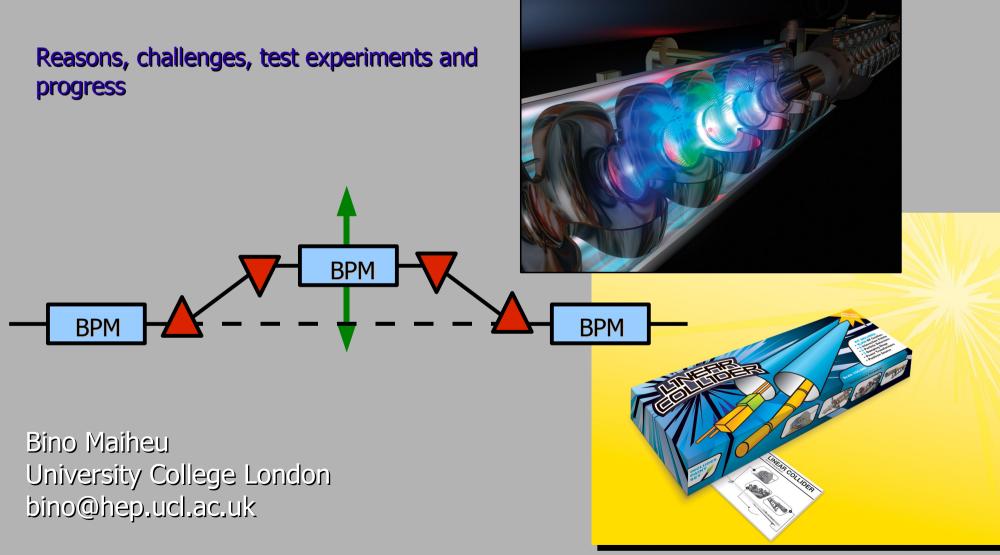
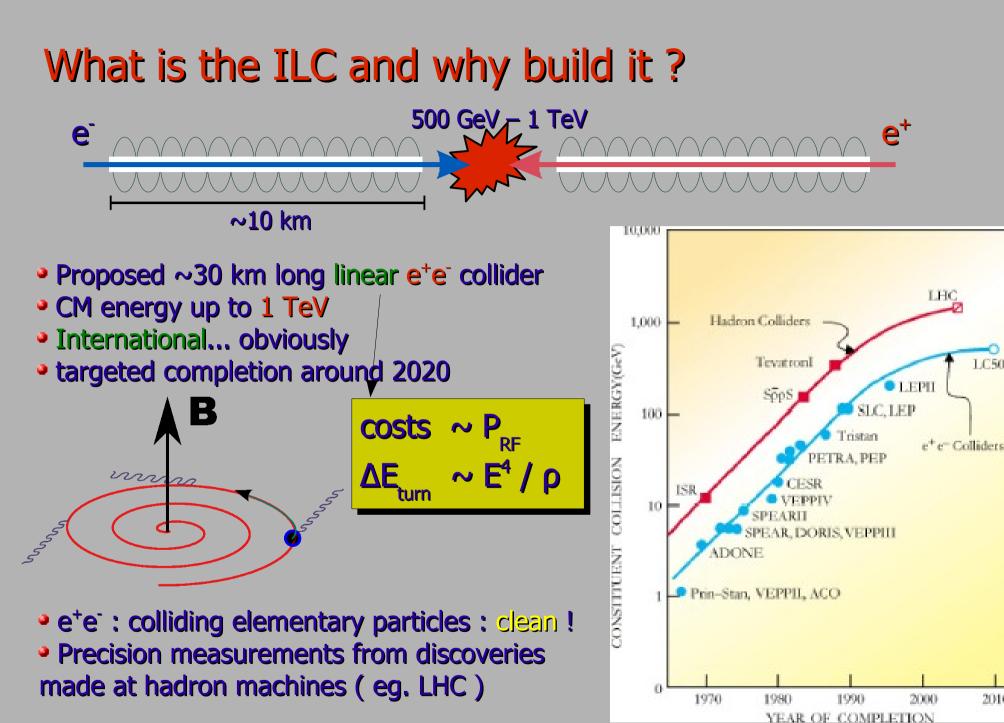
An Energy Spectrometer for the International Linear Collider



Seminar Outline

- Why build the linear collider, and what is it actually ?
- How does such a linear collider look like ?
- Importance of the beam energy measurement...
- Development of a magnetic chicane spectrometer based upon high resolution Beam Position Monitors (BPM)
 - Principles...
 - High resolution cavity beam position monitors...
- Test experiments, End Station A at SLAC...
- Outlook for our project...

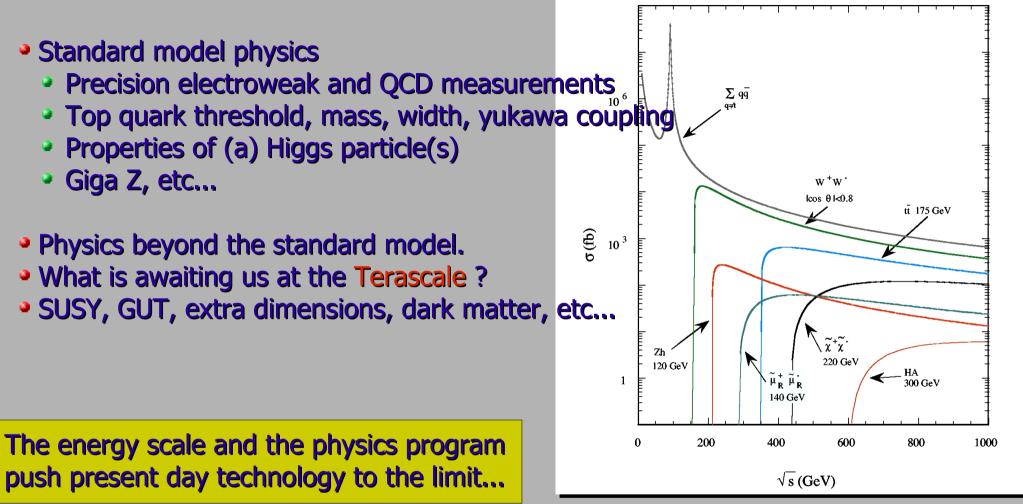


Bino Maiheu, HEP Seminar, University of Birmingham, 16.05.2007

LC500

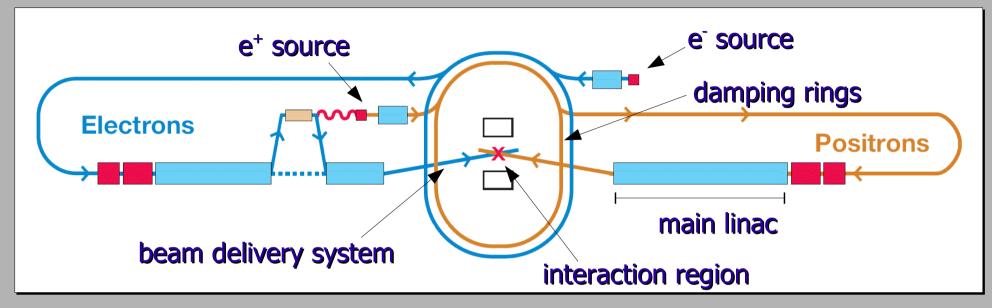
2010

Physics case for the ILC



Lot of R&D programs actively trying to make the ILC feasible both on the detector and accelerator side

Proposed layout of the ILC... I hope :)




- Particle sources
 - electrons : pulsed laser
 - positrons : 150 GeV electrons through undulator
- Damping rings
 - reduce transverse beam size (emittance), establish bunch train structure, 2625/pulse
- Main linac :
 - Accelerate beam from about 5 GeV to 500 GeV, super conducting RF cavities
- Beam delivery system : beam diagnostics, focussing, collimation
- Interaction region : final focussing and beams into collision.
- Extraction line : safely dispose of heavily distorted beam + diagnostics
- 1 Experimental hall, 2 detectors in push-pull and 14 mrad crossing angle

Some of many challenges...

- Average accelerating gradient ~ 31.5 MeV/m
- Final focussing needed to get 2x10³⁴/cm²/s
 - Lumi ~ $f_{rep} / \sigma_x \sigma_y$
 - f_{rep} = 40 kHz (LEP), = 5 Hz (ILC)
 - Need vertical beam size of 5 nm + measure it !! (compare to 0.0003x10³⁴/cm²/s and 500 nm beam size for SLC)
- Infrastructure :
 - 31 km main tunnel + 6.7 km damping ring
 - 230 MW power consumption
- Beam dump.. dispose of 18MW of beam power (compare to 0.04 MW for SLC)
- Beam Delivery System (e.g. energy measurement):
 - you only get 1 go, no averaging (LEP)

The ILC physics program requires an energy measurement uncertainty of $dE/E = 10^{-4}$

Let's have a look at the top quark to understand why...

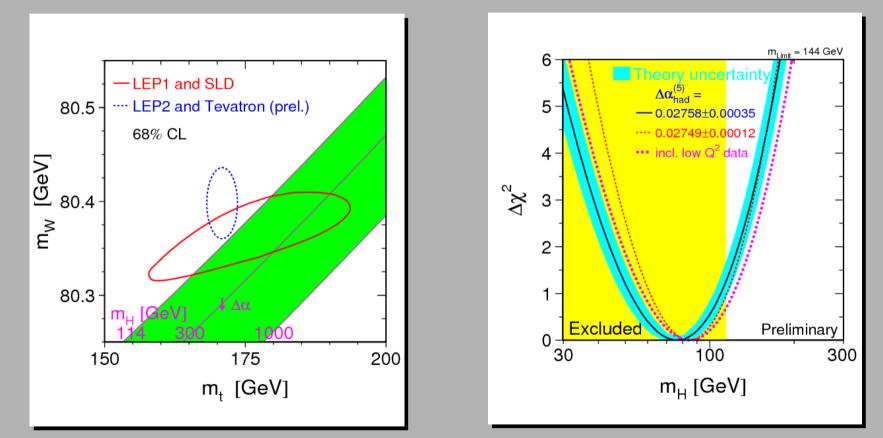




Physics case for good energy measurement

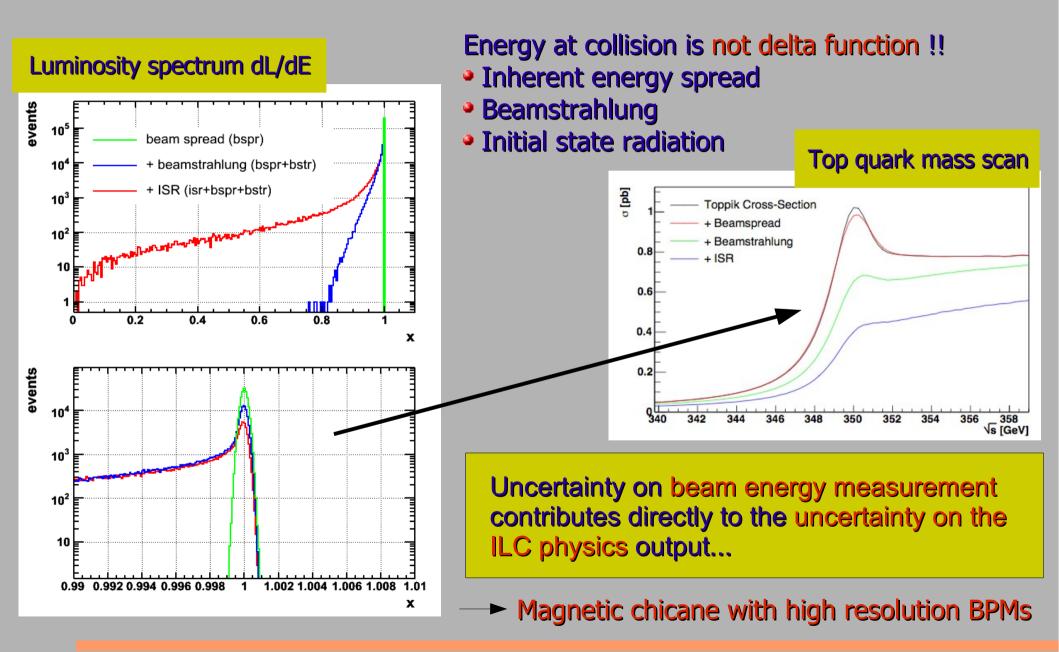
Case study : the top quark

- Top quark : large decay width -> pQCD !!
- ILC = top quark factory, QCD precision tests
- Better precision on the top mass constrains Higgs & SUSY parameters better



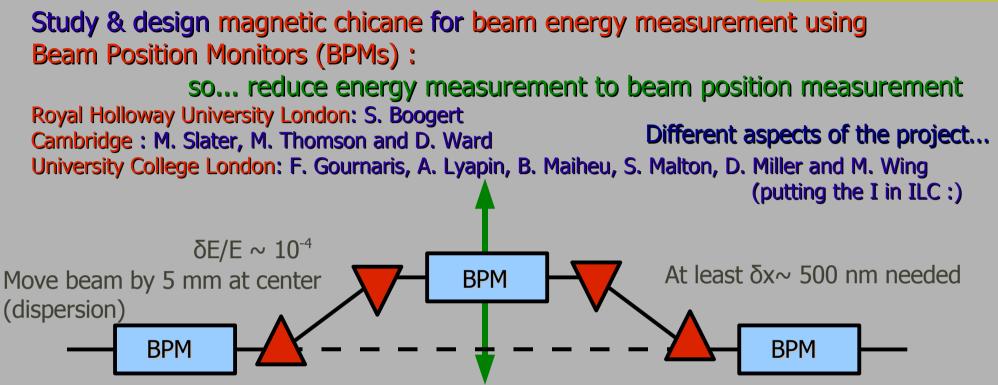
Beam energy determination is largest contribution of systematics...

Influence of energy spread on top threshold...



BPM Spectrometry





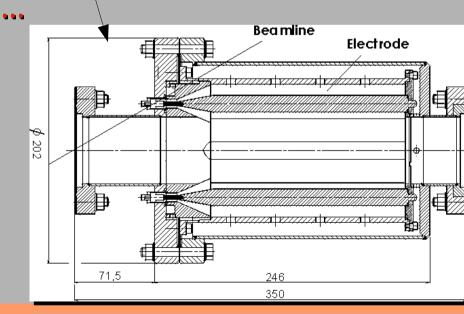
NanoBPM@ATF (KEK) : test resolution, try different analysis methods, BPM stability tests, multi bunch operation, advanced electronics techniques, inclination of beam in BPMs.


-> spectrometer aspects of BPMs can be tested ESA@SLAC : test stability and operational issues with a full implementation of 4 magnet chicane and 3 BPM stations

-> test of real chicane prototype will talk about ESA later on...

What kind of BPMs to use ?

- Beam position monitors essential diagnostic for accelerators
 - Beam orbit in accelerator : steering, alignment, energy
 - Specialist applications such as energy spectrometer
- Many different varieties exist
 - Operate via electromagnetic interaction with structure placed around the beam
 - Button (1 mm 10 um)²
 - Stripline (100 um 1 um)
 - Resonant cavity (1 um 20 nm)









Introducing resonant cavity beam position monitors...

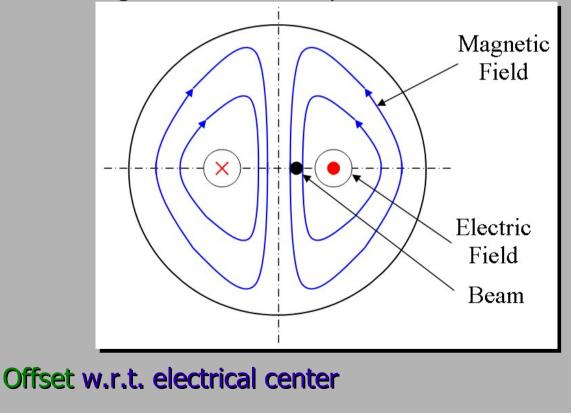
Solution of the EM wave equations taking into account the boundary conditions of the conducting walls leads to certain eigenmodes of cavity excitation by the beam...

For the interested :): $E_{z} = CJ_{1}\left(\frac{j_{11}r}{R}\right)\cos\phi e^{i\omega t}$ $H_{r} = -iC\frac{\omega\epsilon_{0}R^{2}}{j_{11}^{2}}\frac{J_{1}\left(\frac{j_{11}r}{R}\right)}{r}\sin\phi e^{i\omega t}$ $H_{\phi} = -iC\frac{\omega\epsilon_{0}R}{j_{11}}J_{1}'\left(\frac{j_{11}r}{R}\right)\cos\phi e^{i\omega t}$

Excitation voltage for TM110 mode :

$$V_{ex} = E_0 T_t Lr/a$$

Configuration of first dipole mode : TM110




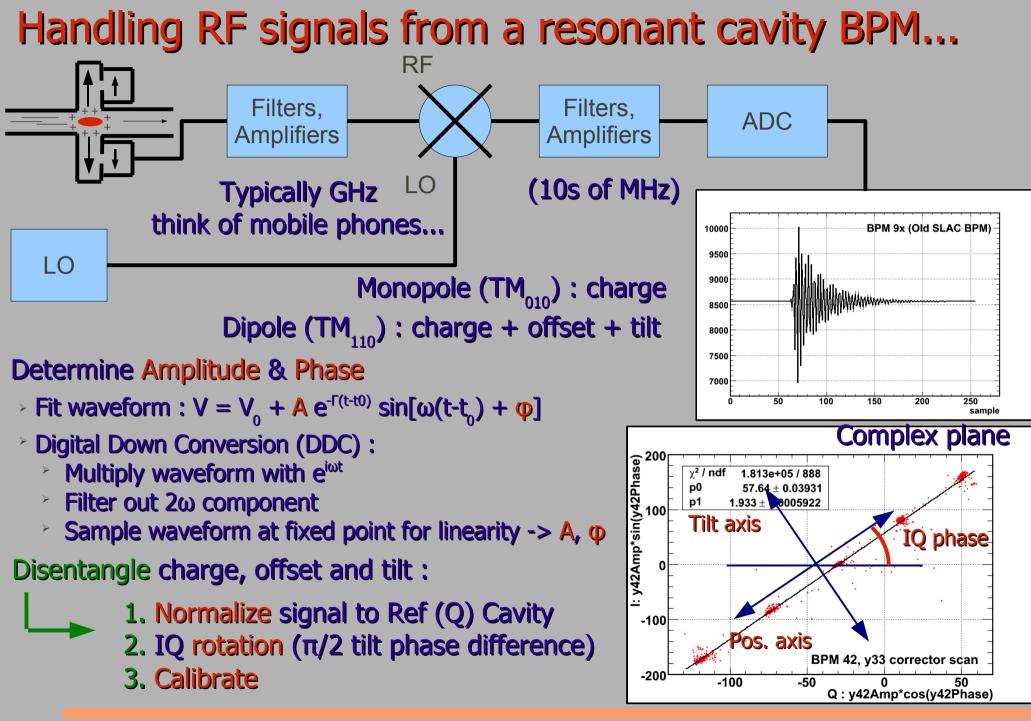
Total electrical field (bunch charge)

Of course in real life...

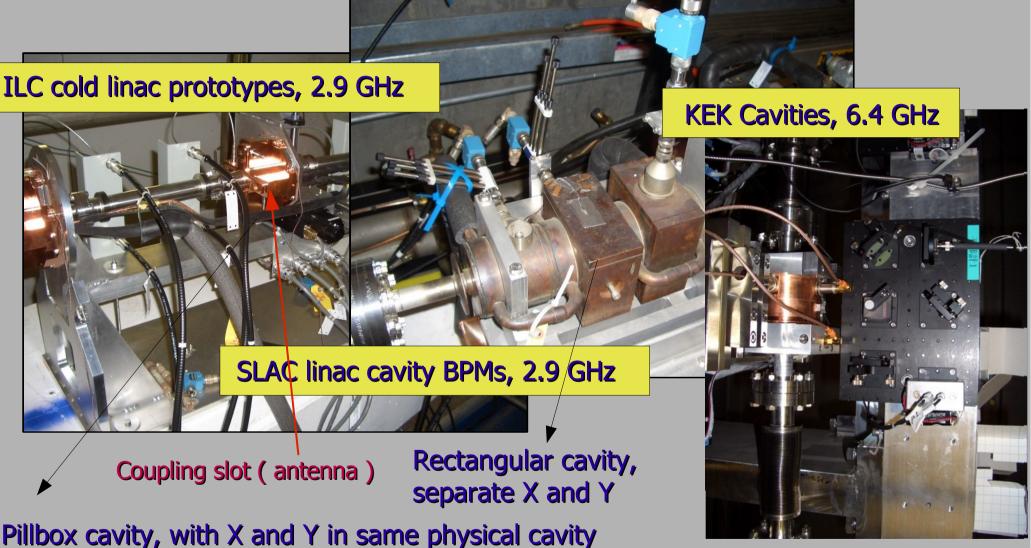
... it's a little bit more complicated... as usual :)

- Accurate geometrical design of cavity and manufacturing of cavity is critical
 - Cavity size determines frequency
 - Positioning of antennae to couple out the RF power (typically couple of GHz)
- Dipole mode depends on :
 - bunch charge
 - beam offset
 - but also beam tilt
- need reference cavity :
 - monopole mode TM010
 - sensitive to charge only





Some examples of resonant RF cavities...

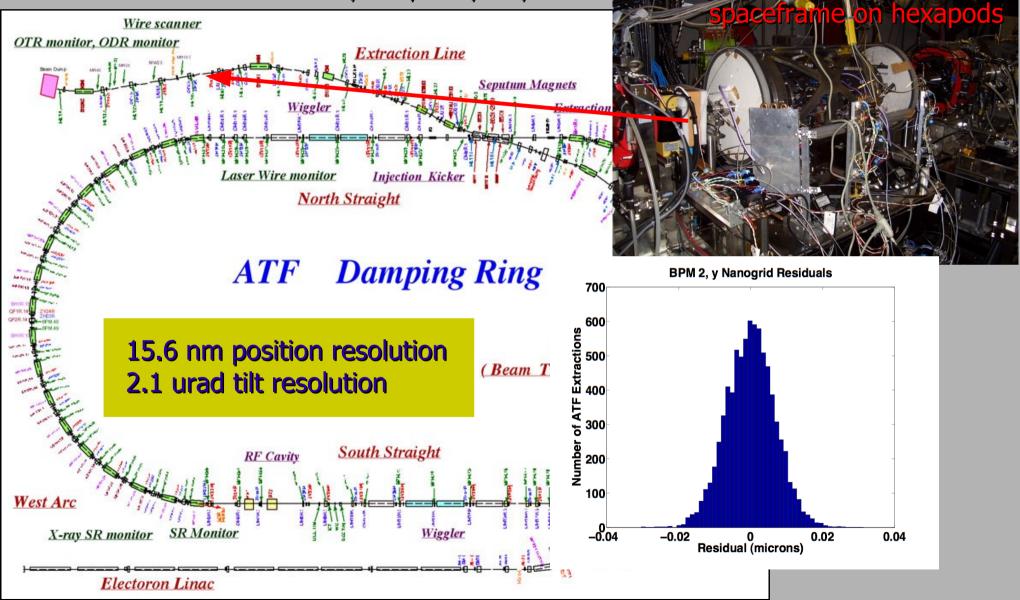


optimised for short ILC bunch spacing (300 ns) and cleaning for use in cold LINAC

Z. Li and C.Adolfson et al.

What precision can we reach with these BPMs ?

NanoBPM Collaboration: LBNL, LLNL, SLAC, KEK, BINP




However, current BPM designs not optimal for ILC purposes...

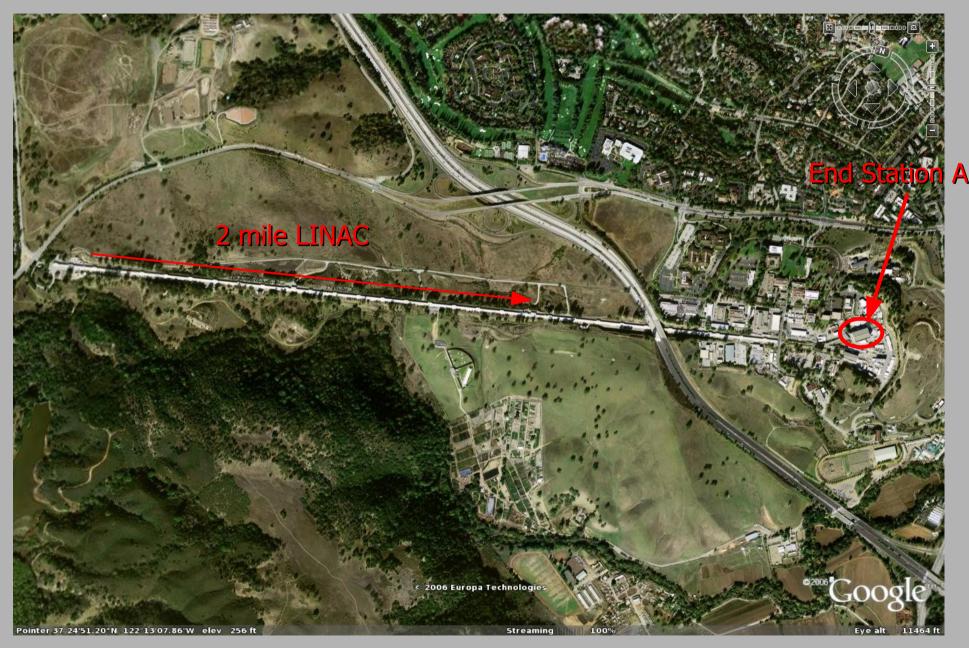
So far a good ILC spectrometer BPM prototype in itself hasn't been built yet...

- aperture (machine protection, resolution)
- resolution, stability
- monopole rejection : distortion of decaying waveform
- coupling -> decay time (multi bunch studies)

Our collaboration is developing a new prototype together with processing electronics exactly for this purpose... beam test underway at ESA in SLAC.



Putting it all together : T474 at ESA (SLAC)



End Station A at SLAC as ILC testfacility

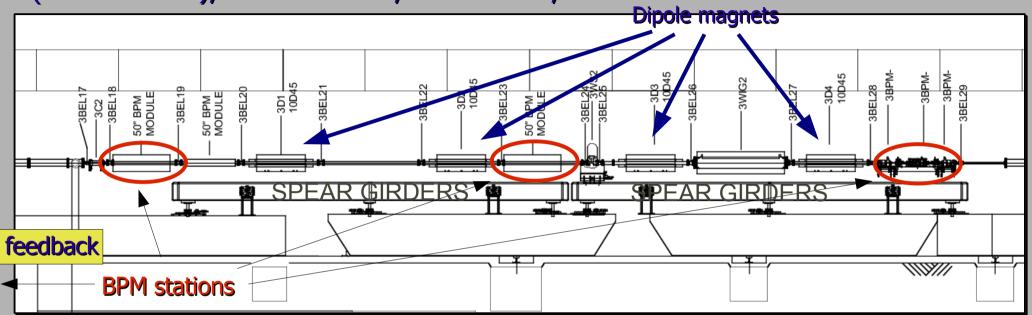
- ESA is well suited for ILC test experiments, among others :
 - collimator wakefields (N. Watson, S. Molloy et al.)
 - bunch length diagnostics,
 - synchrotron light detector
 - magnetic chicane spectrometer (T-474)

Parameter	SLAC ESA	ILC-500
Repetition Rate	10 Hz	5 Hz
Energy	28.5 GeV	250 GeV
e ⁻ Polarization	(85%)	>80%
Train Length	up to 400 ns	l ms
Microbunch spacing	20-400 ns	337 ns
Bunches per train	1 or 2	2820
Bunch Charge	2.0 x 10 ¹⁰	2.0 x 10 ¹⁰
Energy Spread	0.15%	0.1%

Possibility to vary energy, bunch charge bunch length etc.. systematic studies !

T474 at ESA (SLAC)

Collaboration with LBNL (Y. Kolomensky et al.), SLAC (M. Woods et al.), Notre Dame (M. Hildreth et al.), DESY Zeuthen, JINR Dubna, ...

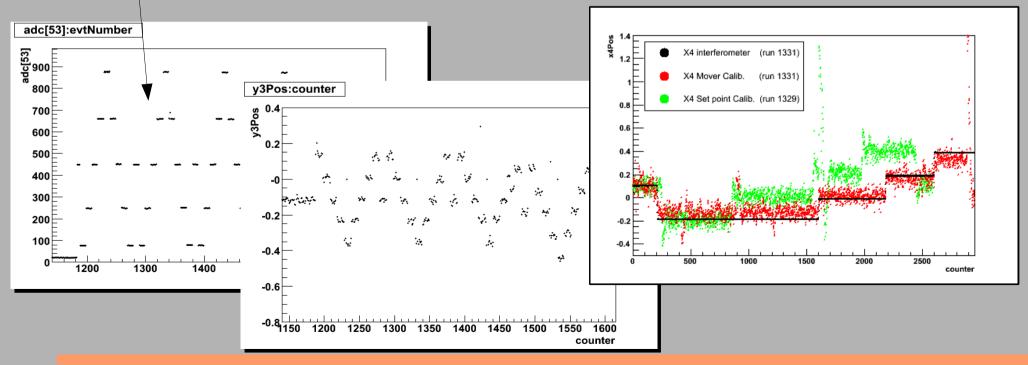


April run 2006 (2 weeks) :

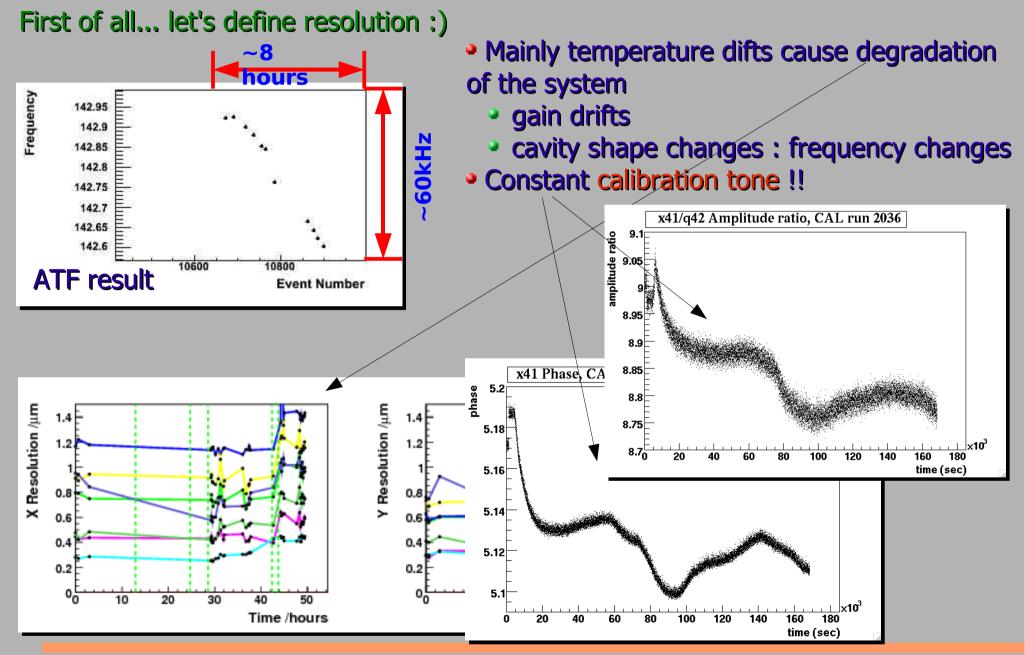
- Commissioning of new cold linac prototype triplet (BPM 3,4,5), where BPM4 on x,y mover system
- Commissioning of old SLAC BPMs (9,10,11)
- Digitisation/signal processing optimization
- > July run 2006 (2 weeks) :
 - Commissioning of interferometer system (BPMs 3,4,5) + energy BPM24 upstream
 - Stability data taking with 10 BPMs, frequent calibrations
- March 2007 (2 weeks) :
 - Commissioning of calibration tone system and new UK BPM processor hardware
 - Commissioning of 4 chicane magnets and first full spectrometer data

BPM Calibration at ESA...

- Calibrate the measured BPM position against a well known beam offset.
- Important to minimize impact for this on physics data taking...
- At ESA :
 - feedback setpoint calibrations : do we trust the setpoint calibration ?
 - corrector calibrations : feedback off, drifts !
 - mover calibrations : correct with interferometer, correction factor, however be careful for fake interferometer drifts !
 - helmholtz coil calibrations : fast, averaging slopes (march 2007 run)
- Automation of the process is an important operational issue for the ILC

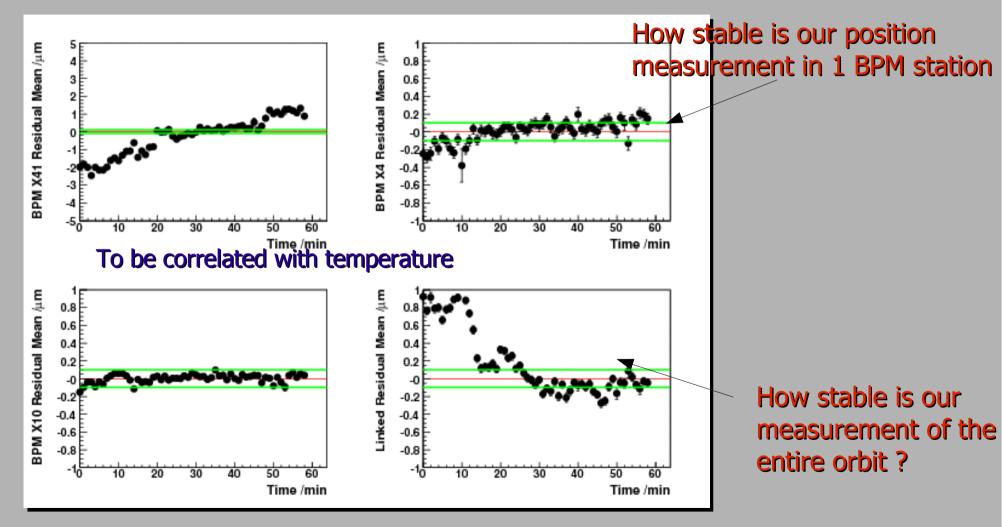


Stability issues : degradation of resolution over time



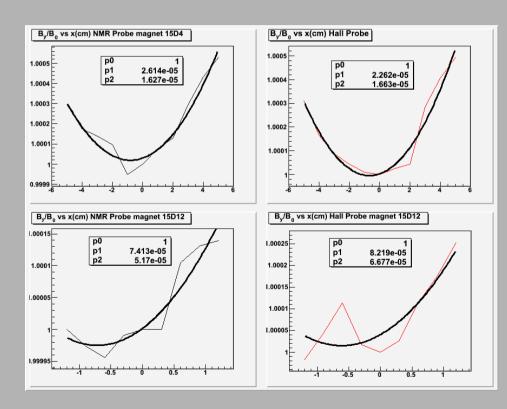
Drift of residual means...

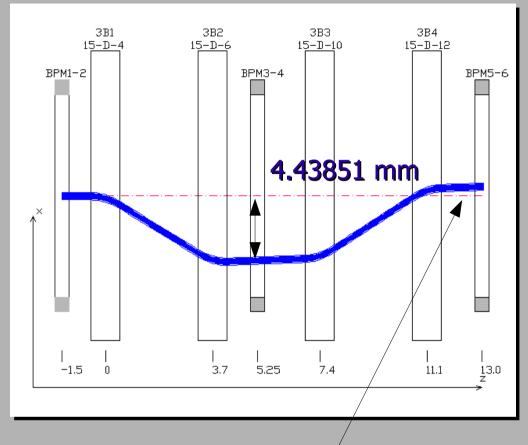
- Monitors the relative gain drifts between the stations in terms of position measurement
- Direct impact on the stability of the energy measurement



Magnetic measurements...

- 4 Magnets were mapped during summer 2006 in SLAC measurement lab (SLAC, DESY, JINR)
- Operating current of 150 A
- Integrated Bdl of 1.1 kG.m
- Long term stability analysis in progress



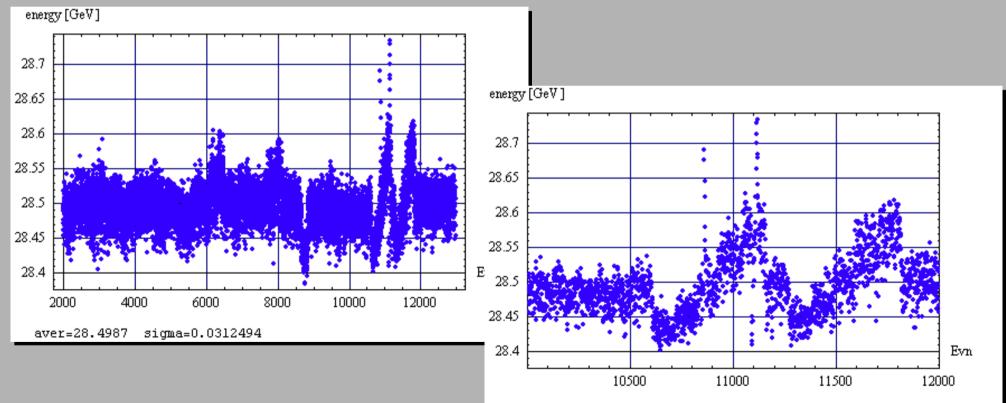


Small inhomogeneity in magnets

Important to understand for future ILC operation : beam disruption after chicane

Chicane results, first beam energy measurements

- Taking into account integral B.dl and deflection at center of chicane, can compute correct beam energy
- Have to subtract incoming orbit in each event
- Total error in energy calculation 2.5e-4 (~7 MeV) (preliminary!)
- Further detailed analysis stability studies underway...
- More and better data to come in July...



Future plans for ESA

- Had 3 successful runs so far
- Upcoming run in July 9th until the 22th 2007.
- Install and commission the new spectrometer BPM prototype complete with mover system
 - cavities are currently being measured on UCL and RHUL testbenches
 - mover system is being commissioned vertical elevation stage and horizontal stages with stepper motors and linear encoders (0.5 and 0.1 um resp)
 - Improve processor electronics in long run...
- Continue taking data with chicane, need to understand better systematics and stability
- Couple of papers underway : commissioning, Spectrometer BPM prototype and full T-474 ESA paper

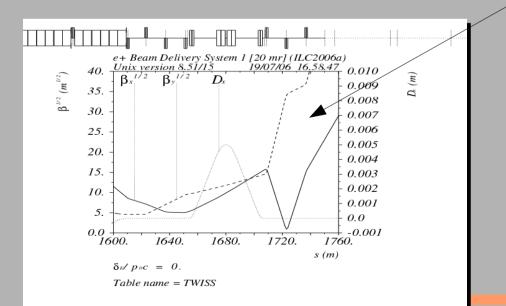
Simulation....

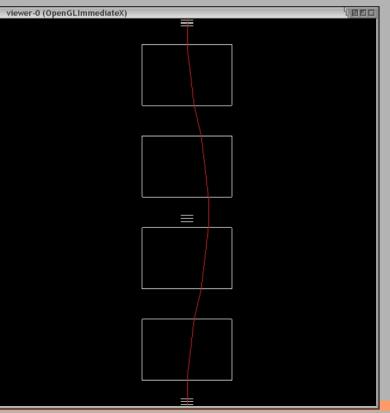
Of course.. one final issue... It's all fine to study stability and operational issues at 28.5 GeV, but we really need it at 500 GeV : simulation !

Currently developing :

GEANT4 simulation of simple spectrometer chicane

- beam distortion, track halo, synchrotron radiation
- interface with core BPM processing library and simulation library to have a full simulation of the entire system
- Transport beam down to IP through rest of BDS
- Make studies for optimal chicane design, update baseline document eventually





Summary

- Physics case for an a 1 TeV linear e+e- collider is clear !
- Importance of the energy measurement, direct contribution to systematics on threshold studies (e.g. Top quark)
- Proposed magnetic chicane for single pass energy measurement
- Based upon high resolution resonant cavity beam position monitors
- Operational principles of these devices
- Full chicane prototype test experiment is commissioned at ESA in SLAC
- First results, data analysis ongoing + next run planned for this summer...
- Simulation studies...

Thanks for listening...

...and for the interested :

Some links at UCL http://www.hep.ucl.ac.uk/lc/ http://www.hep.ucl.ac.uk/~bino/T474/ http://www.hep.ucl.ac.uk/~liapine/ http://www.hep.ucl.ac.uk/~sboogert/



SLAC ILC page http://www-project.slac.stanford.edu/ilc/default.htm

SLAC ESA page

http://www-project.slac.stanford.edu/ilc/testfac/ESA/esa.html

Central ILC page http://www.linearcollider.org